If you are reading this electronically, the Council has saved £2.70 on printing. For more information on the Mod.gov paperless app, contact Democratic Services

# Merton Council Cabinet Agenda

#### Membership

#### **Councillors:**

Stephen Alambritis (Chair)
Mark Allison
Laxmi Attawar
Kelly Braund
Tobin Byers
Caroline Cooper-Marbiah
Edith Macauley MBE
Eleanor Stringer
Martin Whelton

Date: Monday 16 December 2019

Time: 7.15 pm

Venue: Committee rooms C, D & E - Merton Civic Centre, London Road,

Morden SM4 5DX

This is a public meeting and attendance by the public is encouraged and welcomed. For more information about the agenda please contact <a href="mailto:democratic.services@merton.gov.uk">democratic.services@merton.gov.uk</a> or telephone 020 8545 3616.

All Press contacts: communications@merton.gov.uk, 020 8545 3181

## Cabinet Agenda 16 December 2019

1	Apologies for absence	
2	Declarations of pecuniary interest	
3	Minutes of the previous meeting	1 - 8
4	Reference from Overview and Scrutiny Commission - climate emergency	9 - 16
5	Scrutiny of the Business Plan 2020-2024: comments and recommendations from the overview and scrutiny panels	17 - 20
6	Financial Monitoring October 2019	21 - 78
7	Street Cleansing Localised Improvement Plan	79 - 94

#### Note on declarations of interest

Members are advised to declare any Disclosable Pecuniary Interest in any matter to be considered at the meeting. If a pecuniary interest is declared they should withdraw from the meeting room during the whole of the consideration of that mater and must not participate in any vote on that matter. If members consider they should not participate because of a non-pecuniary interest which may give rise to a perception of bias, they should declare this, .withdraw and not participate in consideration of the item. For further advice please speak with the Assistant Director of Corporate Governance.

#### **Public Information**

#### Attendance at meetings

The public are welcome to attend meetings of the Council. Seating in the public gallery is limited and offered on a first come first served basis.

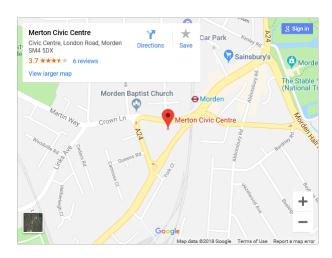
#### Audio/Visual recording of meetings

The Council will film meetings held in the Council Chamber for publication on the website. If you would like to film or record any meeting of the Council held in public, please read the Council's policy <a href="mailto:here">here</a> or contact <a href="mailto:democratic.services@merton.gov.uk">democratic.services@merton.gov.uk</a> for more information.

#### **Mobile telephones**

Please put your mobile telephone on silent whilst in the meeting.

#### Access information for the Civic Centre



- Nearest Tube: Morden (Northern Line)
- Nearest train: Morden South, South Merton (First Capital Connect)
- Tramlink: Morden Road or Phipps Bridge (via Morden Hall Park)
- Bus routes: 80, 93, 118, 154, 157, 163, 164, 201, 293, 413, 470, K5

Further information can be found here

#### Meeting access/special requirements

The Civic Centre is accessible to people with special access requirements. There are accessible toilets, lifts to meeting rooms, disabled parking bays and an induction loop system for people with hearing difficulties. For further information, please contact <a href="mailto:democratic.services@merton.gov.uk">democratic.services@merton.gov.uk</a>

#### Fire alarm

If the fire alarm sounds, either intermittently or continuously, please leave the building immediately by the nearest available fire exit without stopping to collect belongings. Staff will direct you to the exits and fire assembly point. If you are unable to use the stairs, a member of staff will assist you. The meeting will reconvene if it is safe to do so, otherwise it will stand adjourned.

#### Electronic agendas, reports and minutes

Copies of agendas, reports and minutes for council meetings can also be found on our website. To access this, click <a href="https://www.merton.gov.uk/council-and-local-democracy">https://www.merton.gov.uk/council-and-local-democracy</a> and search for the relevant committee and meeting date.

Agendas can also be viewed online in the Borough's libraries and on the Mod.gov paperless app for iPads, Android and Windows devices.



## Agenda Item 3

All minutes are draft until agreed at the next meeting of the committee/panel. To find out the date of the next meeting please check the calendar of events at your local library or online at <a href="https://www.merton.gov.uk/committee">www.merton.gov.uk/committee</a>.

CABINET 11 NOVEMBER 2019 (7.15 pm - 7.41 pm)

PRESENT: Councillors Stephen Alambritis (in the Chair), Mark Allison,

Laxmi Attawar, Kelly Braund, Tobin Byers, Caroline Cooper-Marbiah, Edith Macauley MBE, Eleanor Stringer and Martin

Whelton

ALSO PRESENT: Councillor Natasha Irons

Ged Curran (Chief Executive), Hannah Doody (Director of Community and Housing), Caroline Holland (Director of Corporate Services), Chris Lee (Director of Environment and Regeneration), Rachael Wardell (Director, Children, Schools & Families Department), Zara Bishop (Communications Manager), Fabiola Hickson (Manager business improvement law), Mark Humphries (Assistant Director of Infrastructure & Technology), David Keppler (Head of Revenues and Benefits), Octavia Lamb (Policy and Research Officer (Labour Group)), Paul McGarry (FutureMerton Manager), James McGinlay (Assistant Director for Sustainable Communities) and Louise Fleming (Senior

Democratic Services Officer)

1 APOLOGIES FOR ABSENCE (Agenda Item 1)

No apologies for absence were received.

2 DECLARATIONS OF PECUNIARY INTEREST (Agenda Item 2)

There were no declarations of interest.

3 MINUTES OF THE PREVIOUS MEETING (Agenda Item 3)

RESOLVED: That the minutes of the meeting held on 14 October 2019 are agreed as an accurate record.

4 CHILDREN'S MENTAL HEALTH SCRUTINY TASK GROUP REPORT (Agenda Item 4)

At the invitation of the Chair, Councillor Natasha Irons, the Chair of the Task Group, presented the report and outlined the recommendations particularly around piloting social prescribing and the proposal to bring a report on post-natal attachment policy, to a future scrutiny panel meeting.

The Cabinet Member for Children's Services thanked all those involved in the Task Group for their work and contributions. She also thanked the CCG, who were critical

partners in this area. She welcomed and endorsed recommendations which would help strengthen provision in this important area.

The Director of Children Schools and Families welcomed the report and reassured Cabinet that the focus on both children and mental health was a priority for health partners in the borough.

The Cabinet welcomed the report and the recommendations and it was

#### **RESOLVED**

- 1. That the report and recommendations (attached in Appendix A to the Cabinet report) arising from the scrutiny review of Children's Mental Health be noted.
- 2. That the implementation of the recommendations through an action plan being drawn up by officers working with relevant local partner organisations and Cabinet Member(s) to be designated by Cabinet be agreed.
- 3. That the action plan be submitted to the Children and Young People Overview and Scrutiny Panel.
- 5 DELIVERY OF THE REGENERATION OF MORDEN TOWN CENTRE (Agenda Item 5)

The Chair asked the Cabinet to not refer to the exempt paper as part of the discussion so that the public did not have to be excluded from any part of the meeting.

The Cabinet Member for Regeneration, Housing and Transport presented the report which set out progress to date and proposals for the next steps in the delivery of the Morden Town Centre regeneration. The regeneration was a priority for the Council and would be delivered over a 10 year period to make Morden a more attractive place to live by providing more affordable housing; improving the public realm and retail offer; and harnessing the 12million people a year who used Morden tube station. It was also hoped to increase footfall by providing a better link to Morden Hall Park, which was the only National Trust Park in London. The Council had been granted £54million from the GLA Land Fund to assist with the regeneration, and this was conditional on a successful ballot of the homes with the regeneration zone and therefore extensive resident engagement would be carried out.

The Chair welcomed the report and the opportunity to set an exemplar for suburban design and linking a National Trust park with Morden Town Centre.

#### **RESOLVED**

- 1. That the area identified for the regeneration of Morden Town Centre as shown at Appendix 1 to the Cabinet report, which has also been published as draft Site Allocation Mo4 Morden Town Centre Regeneration Zone in the council's Local Plan Stage 2 consultation be noted.
- 2. That Council be recommended to accept the Greater London Authority Land Fund grant of £54.5m on behalf of the LLP; and that authority be delegated to

- the Director for Environment and Regeneration to finalise the terms and conditions with the GLA.
- 3. That it be noted that a requirement of the GLA Land Fund grant, either by the Council or as part of a LLP, is subject to the outcome of a residential ballot.
- 4. That authority be delegated to the Director for Environment and Regeneration in conjunction with the Cabinet Member for Regeneration, Housing and Transport to enter into and establish a Limited Liability Partnership (LLP) with Transport for London (TfL) to procure a third party development partner to jointly deliver the regeneration scheme.
- 5. That authority be delegated to the Director for Environment and Regeneration to
  - a. appoint officer representatives to the LLP Board and any other related body; and
  - b. review and approve LLP Business Plans.
- 6. That the steps outlined in the Cabinet report for the procurement process and eventual appointment of a third party development partner under a development or joint venture agreement be noted.
- 7. That the Director for Environment and Regeneration be authorised, in line with the council's Contract Standing Orders, to prepare and issue invitations to tender through TfL's Procurement Team for the appointment of a joint venture third party development partner to develop out the scheme.
- 8. That the increase of the following funds as Merton's equity in the LLP to enable the delivery of the regeneration, subject to scrutiny and final Cabinet approval in the budget be noted:
  - a. £1m capital bid for Morden regeneration.
- 9. That authority be delegated to the Director for Environment and Regeneration and the Director of Corporate Services, in collaboration with the Cabinet Member for Regeneration, Housing and Transport to approve a resource plan from next year for the project, to be utilised until the terms and conditions of the GLA Land Fund are finalised.
- 10. That authority be delegated to the Director for Environment and Regeneration in conjunction with the Cabinet Member for Regeneration, Housing and Transport to approve the inclusion of additional sites or properties required to assist in the delivery of the scheme.
- 11. That a further report will be brought to Cabinet prior to the appointment of the preferred third party development partner.
- 6 BUS SHELTER, STREET FURNITURE AND ASSOCIATED ADVERTISING CONCESSION CONTRACT (Agenda Item 6)

The Chair asked the Cabinet to not refer to the exempt paper as part of the discussion so that the public did not have to be excluded from any part of the meeting.

The Cabinet Member for Regeneration, Housing and Transport presented the report which set out a proposal to award a contract for a media provider who would deliver an enhanced provision of the bus shelters improving amenity benefit to residents, at the same time as maximising the income to the Council from advertising.

#### **RESOLVED**

- 1. That the contract be awarded to the highest bidder, as outlined in the confidential Appendix 1 for an initial term of 10 years, commencing on 1<sup>st</sup> January 2020, with the option to extend for a further 5 years at the Council's discretion.
- 2. That authority be delegated to the Director of Environment and Regeneration after consultation with the Cabinet member for Regeneration, Housing and Transport to approve the additional 5 year extension.
- 7 COUNCIL TAX SUPPORT SCHEME 2020/21 (Agenda Item 7)

The Deputy Leader and Cabinet Member for Finance presented the report and thanked the officers for their work. He advised that the Cabinet wanted to protect the vulnerable and less well off in the community and it was felt that the proposals in the report would help with this aim.

The Chair welcomed the report which would support those on low incomes.

#### RESOLVED

- 1. That the uprating changes for the 2020/21 council tax support scheme detailed in the report be agreed, in order to maintain low council tax charges for those on lower incomes and other vulnerable residents
- 2. That Council be recommended to adopt the new 2020/21 scheme.
- 8 FEASIBILITY AND COSTS OF A COUNCIL TAX VOLUNTARY SCHEME (Agenda Item 8)

The Deputy Leader and Cabinet Member for Finance presented the report, which had been brought to Cabinet for consideration following a resolution at a previous Council meeting. He thanked the officers involved for their research into the feasibility of the Council introducing a similar voluntary community contribution scheme to that in place in Westminster, which was a way for residents in higher value properties to make a voluntary payment in addition to their council tax. Following assessment of the data, it was not felt that this would be feasible in Merton. Westminster had many more band H properties than Merton, and of those properties only approximately 3% made additional voluntary payments. If a similar percentage of the Band H properties made additional voluntary payments, it was felt that would cost more to set up and administer the scheme than it would bring additional income in to the Council. He thanked the Council for raising the matter and instead encouraged residents to support the voluntary sector organisations in the borough by making charitable donations.

The Director of Corporate Services advised that officers would continue to monitor similar schemes in other boroughs, for example Kensington and Chelsea who were in the process of implementing a scheme, however it was not financially viable for Merton to implement at this stage.

#### **RESOLVED**

- That consultation will not be progressed with band H council tax residents to establish if a council tax voluntary scheme should be implemented.
- 2. That any benefits to introducing the scheme would not outweigh the likely financial losses of implementation, as concluded in paragraph 2.23 of the Cabinet report.

## 9 AWARD OF CONTRACT FOR PROVISION OF CLEANING SERVICES TO LBM (Agenda Item 9)

The Chair asked the Cabinet to not refer to the exempt paper as part of the discussion so that the public did not have to be excluded from any part of the meeting.

The Deputy Leader and Cabinet Member for Finance presented the report and thanked officers for their work on the procurement of a contract for the provision of cleaning services to the Council. The quality of the work and commitment to paying the Living Wage separated the bidder with the highest score from the other bidders.

#### **RESOLVED**

- 1. That the corporate cleaning services contract be awarded to Tenderer A for a 3 year period from 1st April 2020 to 31<sup>st</sup> March 2023 with the option to extend for 2 x 1 additional years (in increments) for a maximum of 5 years to 31<sup>st</sup> March 2025, subject to satisfactory performance at a cost of £1,829,000 for 3 years, or £3,048,336 for 5 years.
- 2. That authority be delegated to the Director of Corporate Services after consultation with the Cabinet Member for Finance to approve the additional 2 x 1 year extensions.

#### 10 FINANCIAL MONITORING SEPTEMBER 2019 (Agenda Item 10)

The Deputy Leader and Cabinet Member for Finance presented the report and thanked all involved for their work, welcoming the level of detail. He highlighted the proposed changes to the Capital programme set out in the report and impressed on colleagues the importance of careful financial planning.

The Director of Corporate Services drew Members' attention to paragraph 1.2 of the report and advised that the Cabinet would normally consider the draft Business Plan at this meeting but this had been deferred due to the uncertainty around the timing of the funding announcements from central government. Therefore the report would be considered at the rescheduled Cabinet meeting in December.

The Chair thanked all those involved in producing the report.

#### **RESOLVED**

- 1. That the financial reporting data for Quarter 2, month 6, relating to revenue budgetary control, showing a forecast net positive variance at year-end of £1,478k, -0.3% of gross budget be noted.
- 2. That the contents of Section 4 and the amendments to the Capital Programme contained in Appendix 5b of the Cabinet report be noted and the amendments in the Table below be approved:

Scheme	2019/20 Budget	2020/21 Budget	2021/22 Budget	2022/23 Budget	Narrative
Civic Centre  – Civic Centre Lighting	(300,000)		300,000		Life expectancy greater than expected – slipped to 2021/22
Highways & Footways – Highways bridges and structures	(120,000)	120,000			Re-profiled in accordance with projected spend
Capital Contingency				108,900	Transferred from school
School Equipment Loans	(108,900)				equipment loans to the Capital Contingency
Total	(528,900)	120,000	300,000	108,900	

#### 11 EXCLUSION OF THE PUBLIC (Agenda Item 11)

Cabinet noted that the information contained in the exempt appendices would not be referred to as part of the discussion and therefore the meeting remained in public session.

12 BUS SHELTER, STREET FURNITURE AND ASSOCIATED ADVERTISING CONCESSION CONTRACT - APPENDICES (Agenda Item 12)

Cabinet noted that the information contained in the exempt appendices would not be referred to as part of the discussion and therefore the decision was taken in public. The text of the decision is set out under item 6 above.

13 AWARD OF CONTRACT FOR PROVISION OF CLEANING SERVICES TO LBM - APPENDIX (Agenda Item 13)

Cabinet noted that the information contained in the exempt appendices would not be referred to as part of the discussion and therefore the decision was taken in public. The text of the decision is set out under item 9 above.

14 MORDEN TOWN CENTRE REGENERATION - APPENDIX 4 (Agenda Item

Cabinet noted that the information contained in the exempt appendices would not be referred to as part of the discussion and therefore the decision was taken in public. The text of the decision is set out under item 4 above.



**Committee: Cabinet** 

Date: 16 December 2019

Wards: All

**Subject:** Local Democracy Week scrutiny exercise on the climate emergency

Lead officer: Julia Regan, Head of Democracy Services

Lead member: Councillor Peter Southgate, Chair, Overview and Scrutiny Commission

Contact officer: Julia Regan, Head of Democracy Services, 0208 545 3864

#### Recommendations:

1. That Cabinet consider the report and recommendations arising from the joint scrutiny exercise with the youth parliament on the issue of the climate emergency – attached as Appendix A;

- 2. That Cabinet decides how it wishes to respond to the recommendations of the joint scrutiny exercise. In particular whether it wishes to accept the recommendations and to respond to these through an action plan to be drawn up by officers in consultation with the lead Cabinet Member to be designated by Cabinet:
- 3. That Cabinet decides whether it wishes to formally approve this action plan prior to it being submitted to the Overview and Scrutiny Commission.

#### 1 PURPOSE OF REPORT AND EXECUTIVE SUMMARY

- 1.1. This report provides Cabinet with information about a Local Democracy Week event that scrutiny councillors held jointly with youth parliament members in order to give them some experience of the council's scrutiny processes. The theme of the event, chosen by the youth parliament, was the climate emergency.
- 1.2. A report of the event was submitted to the Overview and Scrutiny Commission on 13 November 2019 and is attached as Appendix A.
- 1.3. The Overview and Scrutiny Commission resolved to forward the recommendations to Cabinet for consideration and response.

#### 2 DETAILS

Joint Reference from the Youth Parliament and the Overview and Scrutiny Commission

- 2.1. Following the success of the joint scrutiny exercise with the Youth Parliament during Local Democracy Week last year, the Commission and the Youth Parliament have both agreed to hold another such event this year with the theme to be chosen by the Youth Parliament.
- 2.2. This year's event was held on Tuesday 15 October 2019 to address the question posed by the Youth Parliament "what is Merton council doing to address their responsibilities on climate change in order to secure the future of our young residents?"
- 2.3. The objectives of the event were to:

- 2.4. give young people some experience of and insight into the council's scrutiny processes
- 2.5. reach agreement on recommendations and future action in respect of work on the climate change action plan, including the involvement of young people in this work
- 2.6. The Cabinet Member for Adult Social Care, Health and the Environment, Councillor Tobin Byers, spoke at the start of the event. He welcomed the choice of topic and said that the younger generation had led the way on raising the profile of climate change so that it is now accepted as a high priority. He outlined the public consultation process and the role of the climate emergency working group and invited the youth parliament representatives to advise on how best to involve young people in this work.
- 2.7. The council's Climate Change Officer, Dominique Hill, gave a presentation setting out the council's approach to the climate emergency, progress to date and future plans. A member of the working group, Tom Walshe from Sustainable Merton, joined in the ensuing discussion.
- 2.8. The discussion was wide ranging and included many suggestions from the young people. A full report of the meeting is set out in Appendix A. The recommendations are listed below for ease of reference:
- 2.9. RECOMMENDATION 1: that Cabinet should ensure that the council shares air quality street maps with schools so that they could be used to inform the development of school travels plans in relation to identifying cleaner air walking and cycling routes to school
- 2.10. RECOMMENDATION 2: that Cabinet should identify the most appropriate way for the council to facilitate the provision of educational programmes on cleaner air routes for schools and parents.
- 2.11. RECOMMENDATION 3: that Cabinet should work with commercial providers to ensure there is an adequate supply of dockless hire bikes for use by Merton residents.
- 2.12. RECOMMENDATION 4: that Cabinet investigate the feasibility of using an open air Film Merton event as an opportunity to turn all light sources off for a short period of time (perhaps at the start of the event) so that attendees could look at the stars.
- 2.13. RECOMMENDATION 5: Cabinet should use My Merton to promote the practice of putting things that you don't need out on a table in front of your home for others to take for example fruit, vegetables, books...

#### 3 ALTERNATIVE OPTIONS

- 3.1. Cabinet is constitutionally required to receive, consider and respond to scrutiny recommendations within two months of receiving them at a meeting.
- 3.2. Cabinet is not, however, required to agree and implement recommendations from overview and scrutiny. Cabinet could agree to implement some, or none, of the recommendations made in the scrutiny report.

#### 4 CONSULTATION UNDERTAKEN OR PROPOSED

4.1. Not applicable.

#### 5 TIMETABLE

5.1. The report was approved by the Commission at its meeting on 13 November 2019 and it was agreed to present the report to Cabinet. Cabinet is asked to provide a formal response to the Commission at its meeting on 18 March 2020.

#### 6 FINANCIAL, RESOURCE AND PROPERTY IMPLICATIONS

6.1. None for the purposes of this covering report. Any specific resource implications will be identified and presented to Cabinet prior to agreeing an action plan for implementing the report's recommendations.

#### 7 LEGAL AND STATUTORY IMPLICATIONS

- 7.1. None for the purposes of this report.
- 8 HUMAN RIGHTS, EQUALITIES AND COMMUNITY COHESION IMPLICATIONS
- 8.1. None for the purposes of this report.
- 9 CRIME AND DISORDER IMPLICATIONS
- 9.1. None for the purposes of this report.
- 10 RISK MANAGEMENT AND HEALTH AND SAFETY IMPLICATIONS
- 10.1. None for the purposes of this report.
- 11 APPENDICES THE FOLLOWING DOCUMENTS ARE TO BE PUBLISHED WITH THIS REPORT AND FORM PART OF THE REPORT

Appendix A – report of the joint Youth Parliament and Merton Council scrutiny exercise, 15 October 2019

#### 12 BACKGROUND PAPERS

12.1. None

## Local Democracy Week – joint Youth Parliament and Merton Council Scrutiny exercise – climate change, 15 October 2019

Five members of the Youth Parliament (Denise, Laure-Emilia, Leanne, Lia and Rosie) plus another young person (Rose) with a particular interest in climate change were joined by four scrutiny councillors (Natasha, Paul, Peter and Sally) from the Overview and Scrutiny Commission to take part in an exercise to address the question posed by the Youth Parliament - "what is Merton council doing to address their responsibilities on climate change in order to secure the future of our young residents?"

The objectives of the event were to:

- give young people some experience of and insight into the council's scrutiny processes
- reach agreement on recommendations and future action in respect of work on the Climate Action Plan, including the involvement of young people in this work

It was agreed that the Chair of the Youth Parliament, Denise, would chair the meeting. Denise said that the Youth Parliament has representatives aged 11-18 and that they are passionate about combating climate change.

The lead councillor for climate change work, Councillor Tobin Byers (Cabinet Member for Adult Social Care, Health and the Environment) said that this was an important topic and that the younger generation had led the way on raising the profile of climate change so that it is now accepted as a high priority. Tobin said that the council had declared a climate emergency in July 2019 and had targets for the council to become carbon neutral by 2030 followed by the whole borough by 2050. He said that this could only be achieved through support from government (through new legislation and funding) and from local residents and businesses (through behaviour change) and that the council has a key role in encouraging people to make the necessary changes.

Tobin outlined the public consultation process that was being followed to develop an action plan that would set out the steps towards the 2030 and 2050 targets. This is being steered by a working group, Merton's Climate Emergency Working Group, chaired by Tobin, comprising local residents, community organisations (such as Sustainable Merton) and people with relevant expertise. Tobin said that the role of young people in shaping this work would be crucial and invited the young residents to share ideas on the best ways to do this.

Denise invited Dominique Hill, Climate Change Officer, to give a presentation on the climate emergency and what the council is doing. The slides are attached to this note of the meeting. Dominique drew the attendees' attention to the main points:

- Merton Council has had a climate change strategy in place since 2009 and has already made a start on reducing greenhouse gas emissions.
- The government has made a commitment that the UK will become carbon neutral by 2050; Merton's borough-wide target is in line with this national target.

- Merton's target for a carbon neutral council by 2030 was chosen in order to lead by example within the borough.
- Almost half of Merton's direct greenhouse gas emissions are caused by domestic and non-domestic heating.
- Moving to low carbon heating is complex and requires homes to be "retrofitted" so that they are energy efficient prior to installation of electric heat pumps.
- Key elements of a low carbon strategy include future energy supply infrastructure, building stock, transport, products, waste reduction and treatment, investments and green spaces. See slide for more detail.
- The climate emergency working group is looking for one or two young representatives.

Dominique explained that the purpose of the public consultation was to engage with as many local residents and businesses as possible to find out what people are already doing to reduce their carbon footprint, what the key barriers are preventing them from doing more, and how these could be overcome. It is anticipated that consultation with residents and businesses, with the working group and with teams across the council will help identify a long list of potential actions which can then be prioritised; the Climate Action Plan will then be taken to Cabinet for approval in early 2020.

Dominique and Tom (Tom Walsh, Sustainable Merton) made further points in response to questions:

#### Solar energy

- The council is currently considering how the climate change policies in Merton's draft Local Plan can be updated to help decarbonise the borough beyond regional and national policies. 24 Merton schools currently have solar panels many of these were financed through a scheme whereby the council was able to borrow money at a preferential rate. This has reduced energy costs for those schools. Bond School in Mitcham has used the savings on electricity costs to install movement sensitive lights that turn off when no-one is there, thereby generating more savings.
- Rosie said that her school had fundraised for three years to provide solar panels but had not been able to afford to cover all the roof space.

#### Heating

- Lia and Laure-Emilia said that their schools are currently not heated in the most efficient way and heating is often on when not needed. Dominique urged them to raise this with their schools to reduce their school's energy demand.
- Low carbon heating solutions such as heat pumps will also need to be considered alongside appropriate energy efficiency retrofit in order to work towards decarbonising the borough. Funding mechanisms for this will also need to be considered.

- Harnessing geothermal energy as a source of heating has limited potential in the UK, though there are some examples within Merton including the refurbished stable block at Morden Hall National Trust.
- There are several different types of heat pumps, including ground source heat pumps that extract heat from the ground.

#### Fuel emissions

- Lia expressed concern at NO2 emissions from cars, especially in the vicinity of schools. Dominique said that there is an air quality team in the council that is working on anti-idling and other measures to improve air quality.
- The councillors said that they had recently completed a scrutiny review of road safety and this had included recommendations that would help to improve air quality – ACTION: Julia Regan to send the scrutiny report and Cabinet action plan to Chelsea Renehan to share with the Youth Parliament.
- The councillors said that young people are influential in changing parents' behaviour and urged the Youth Parliament to consider how they could take this forward.
- Tom suggested that young people could walk to school along quieter roads
  where the air quality is much better. Laure-Emilia and Leanne said they had
  been advised to walk along main roads for personal safety. This was discussed
  and it was agreed that clean air information should be shared in order to
  encourage more people to use those routes and therefore improved personal
  safety along those routes too, including through the establishment of walking
  groups.

RECOMMENDATION 1: that Cabinet should ensure that the council shares air quality street maps with schools so that they could be used to inform the development of school travel plans in relation to identifying cleaner air walking and cycling routes to school

RECOMMENDATION 2: that Cabinet should identify the most appropriate way for the council to facilitate the provision of educational programmes on cleaner air routes for schools and parents.

 Rose suggested that the council should talk to other boroughs to improve walking and cycling routes that cross borough boundaries and to promote sustainable travel. Dominique undertook to raise this with pan London climate officer groups.

#### Cycling

 Laure-Emilia commented on the lack of new clearly defined cycling routes in Merton and asked if the council could ask for more. Peter said there had been a bidding round but that Merton had not been successful. However Kingston had which is why there is a cycle route between the two boroughs. He said that it would be helpful to have a London-wide approach to this rather than piecemeal bidding processes. Dominique undertook to raise this issue with the pan London group.

Rosie and Lia said that the new dockless hire bikes were a good idea and cost
efficient for people who want to cycle now and then. Dominique highlighted the
benefits of sharing resources such as bikes and cars through car clubs in
reducing our carbon footprint.

RECOMMENDATION 3: that Cabinet should work with commercial providers to ensure there is an adequate supply of dockless hire bikes for use by Merton residents

#### Light pollution

• Leanne said that there is a high level of light pollution in Merton and that, although safety is important, there may be street and other lights on that are not necessary. She suggested that the council could hold an event at which lights were turned off so that people could see the stars.

RECOMMENDATION 4: that Cabinet investigate the feasibility of using an open air Film Merton event as an opportunity to turn all light sources off for a short period of time (perhaps at the start of the event) so that attendees could look at the stars.

#### Recycling

- Merton's approach to the disposal of recyclables and landfill waste will be fully investigated as part of the climate emergency work.
- Recycling is important but is just a small part of the solution. It is better to reuse items, such as clothes, and to avoid buying products with unnecessary packaging in the first instance before recycling. Tom said consumers have a choice on who they buy products from and can use this to put pressure on suppliers.
- The youth parliament representatives asked for more bins on the street for recycling plastics and pointed out that there is no plastics-recycling receptacle in the Civic Centre's reception area.

#### Council activity

- The role of the council's procurement systems and existing contracts in working towards becoming carbon neutral will also be considered in the climate action plan.
- The council's targets for 2030 and 2050 were carefully considered and drew on the globally accepted evidence in the IPCC's special report on Global Warming of 1.5C (2018).
- Dominique undertook to find out what the council is doing to promote walking and cycling for young people.
- Natasha (Councillor Natasha Irons, Chair, Sustainable Communities Overview and Scrutiny Panel) undertook to invite Youth Parliament representatives to the

February meeting of the Panel so that they could join in the discussion of the sustainable travel agenda item.

There was a discussion about what would be the one significant thing that people could do to contribute to combatting the climate emergency. Various suggestions were made including reducing meat consumption, less plastic packaging, buying fewer clothes, borrowing books from the library rather than buying books, eating local produce (consider food air miles). Tom said that Sustainable Merton was producing a list of "100 things you can do to save the planet". Dominique directed the group to the 'What you can do' section on the council's Climate Emergency web pages.

RECOMMENDATION 5: Cabinet should use My Merton to promote the practice of putting things that you don't need out on a table in front of your home for others to take – for example fruit, vegetables, books…

The youth parliament members suggested that the climate emergency consultation should reach out to young people through schools and youth groups. Their previous experience is that face-to-face consultation methods are more successful in reaching young people than online methods.

The youth parliament members and councillors AGREED that the note of this meeting should be presented to a meeting of the Overview and Scrutiny Commission so that the recommendations could be endorsed and referred to Cabinet for consideration.

**Committee: Cabinet** 

Date: 16 December 2019

Wards: All

Subject: Scrutiny of the Business Plan 2020-2024: comments and

recommendations from the overview and scrutiny panels

Lead officer: Julia Regan, Head of Democracy Services

Lead member: Councillor Peter Southgate, Chair of Overview & Scrutiny Contact officer: Julia Regan; Julia.regan@merton.gov.uk; 020 8545 3864

#### Recommendations:

1. That Cabinet, in taking decisions relating to the Business Plan 2020-24, takes into account the comments and recommendations made by the Overview and Scrutiny Commission and the outcomes of consideration by the Overview and Scrutiny Panels.

#### 1 PURPOSE OF REPORT AND EXECUTIVE SUMMARY

1.1. To inform Cabinet of the recommendations and comments resulting from pre decision scrutiny of the Business Plan 2020-24 by the Overview and Scrutiny Commission and Overview and Scrutiny Panels at their November 2019 meetings.

#### 2 DETAILS

- 2.1. Each of the Overview and Scrutiny Panels and the Overview and Scrutiny Commission has examined the budget and business plan proposals relating to the service areas within their remit. The Overview and Scrutiny Commission has also received the findings of the Panels.
- 2.2. The Overview and Scrutiny Commission met on 13 November 2019 and RESOLVED to forward to Cabinet the comments and recommendations made by the Overview and Scrutiny Panels. These are set out in Appendix 1
- 2.3. The Commissioned scrutinised the draft Medium Term Financial Strategy in detail, noting the unprecedented level of uncertainty and discussed the current assumptions on inflation, pay provision, reserves, potential adult social care precept and the funding of the Dedicated Schools Grant deficit...
- 2.4. The Commission discussed and asked questions of clarification on the savings and growth items and the future capital programme relating to Corporate Services.
- 2.5. The Commission RESOLVED to send the following reference to Cabinet: "The Overview and Scrutiny Commission notes the difficulties currently

faced by the administration in setting a balanced budget and drafting the medium term financial strategy. The Commission therefore asks Cabinet to join the Local Government Association and London Councils in lobbying the

government to release additional monies to meet the cost pressures faced by local councils (especially in children's services) and to provide a multiyear funding settlement rather than the current, short term approach for the year ahead only".

#### 3 ALTERNATIVE OPTIONS

3.1. Cabinet is required under the terms of the constitution to receive, consider and respond to recommendations from Overview and Scrutiny.

#### 4 CONSULTATION UNDERTAKEN OR PROPOSED

4.1. The Constitution contains the requirements for consulting scrutiny on the budget and business plan. There is an initial phase of scrutiny in November each year, with the second round in January/February representing the formal consultation of scrutiny on the proposed Business Plan, Budget and Capital Programme.

#### 5 TIMETABLE

- 5.1. Round one of scrutiny of the 2020-24 Business Plan was undertaken as follows:-
  - Sustainable Communities Overview & Scrutiny Panel: 30 October 2019
  - Healthier Communities & Older People Scrutiny Panel: 5 November 2019
  - Children & Young People Overview & Scrutiny Panel: 6 November 2019
  - Overview and Scrutiny Commission: 13 November 2019
- 5.2. Comments and recommendations from round one will be reported to Cabinet on 16 December 2019.
- 5.3. Round two of scrutiny of the Business Plan is planned as follows:-
  - Sustainable Communities Overview & Scrutiny Panel: 8 January 2020
  - Children & Young People Overview & Scrutiny Panel: 15 January 2020
  - Healthier Communities & Older People Scrutiny Panel: 9 January 2020
  - Overview and Scrutiny Commission: 22 January 2020
- 5.4. The responses from round two will be presented to Cabinet on 10 February 2020. A meeting of full Council will then take place on 4 March 2020.

#### 6 FINANCIAL, RESOURCE AND PROPERTY IMPLICATIONS

6.1. These are detailed in the substantive reports elsewhere on this agenda and in the reports considered by Cabinet on 14 October 2019.

#### 7 LEGAL AND STATUTORY IMPLICATIONS

7.1. The process for developing the budget and business plan is set out in Part 4C of the Council's Constitution. The role of the Overview and Scrutiny Commission and panels with regard to the development of the budget and business plan is set out in Part 4E of the Constitution.

- 7.2. The legal and statutory implications relating to the Business Plan are contained in the reports elsewhere on this agenda.
- 8 HUMAN RIGHTS, EQUALITIES AND COMMUNITY COHESION IMPLICATIONS
- 8.1. None directly relating to this report.
- 9 CRIME AND DISORDER IMPLICATIONS
- 9.1. None directly relating to this report.
- 10 RISK MANAGEMENT AND HEALTH AND SAFETY IMPLICATIONS
- 10.1. None directly relating to this report.
- 11 APPENDICES THE FOLLOWING DOCUMENTS ARE TO BE PUBLISHED WITH THIS REPORT AND FORM PART OF THE REPORT
  - Appendix 1: comments and recommendations made by the scrutiny panels in relation to the Business Plan 2020-24.
- 12 BACKGROUND PAPERS
- 12.1. None

## References/Comments from Scrutiny Panels to the Overview & Scrutiny Commission 13 November 2019

#### Scrutiny of the Business Plan 2020-2024

#### Sustainable Communities Overview & Scrutiny Panel, 30 October 2019

The Panel discussed each of the new savings proposals and asked questions of clarification.

Councillor Daniel Holden raised a motion with regards to ENV1920-01 which is the Parking Services application to change Merton's PCN charge band from band B to band A. The motion was seconded by Councillor David Dean and debated by the Panel.

The Panel unanimously RESOLVED to make the following reference to Cabinet:

"This Panel recommends to Cabinet that the proposed saving of ENV1920-01 be accepted on the proviso that the key locations that give rise to PCN's are checked and reviewed by the Highways inspectors to ensure that the appropriate signage, layout and road markings are clear and therefore not unfairly penalising residents.

Once the review is concluded, the results should be brought to the Sustainable Communities Overview & Scrutiny Panel for comment".

Healthier Communities & Older People Overview and Scrutiny Panel, 5 November The Panel discussed the report and the one proposed saving in relation to its remit. No reference was made to Cabinet.

#### Children and Young People Overview and Scrutiny Panel, 6 November 2019

The Panel discussed the report and the savings in relation to its remit.

Although the Panel chose not made a reference, it did express concern at the growth on Educational Health and Care Plans (EHCPs) which can be costly and therefore contribute to financial pressures..

### Agenda Item 6

#### **Cabinet**

Date: 16 December 2019

Subject: Financial Report 2019/20 – October 2019

Lead officer: Roger Kershaw Lead member: Mark Allison

#### **Recommendations:**

- A. That Cabinet note the financial reporting data for month 7, October 2019, relating to revenue budgetary control, showing a forecast net underspend at year-end of £1,068k, -0.2% of gross budget.
- B. That Cabinet approves £165,620 from the Outstanding Council Programme Board (OCPB) Reserve relating to the Chidren, Schools and Families Merton Improvement Board (MIB) project bid for the scanning and digital archiving of files.
- C. That Cabinet note the contents of Section 4 and approve the amendments to the Capital programme Contained in Appendix 5b.
  - That Cabinet note the contents of Section 4 and the amendments to the Capital Programme contained in Appendix 5b and approve the amendments in the Table below:
- D. That Cabinet note that there will be a separate report on the wider impact of the DSG on the MTFS to the January 2020 Cabinet meeting.

Scheme	2019/20 Budget	2020/21 Budget	2021/22 Budget	2022/23 Budget	Narrative
Business Systems- Capita Housing	(100,000)	100,000			Re-profiled in accordance with projected spend
Customer Contact	(150,000)	150,000			Re-profiled in accordance with projected spend
Library Enhancement Works- West Barnes Library Re-fit	(200,000)	200,000			Re-profiled in accordance with projected spend
Disabled Facilities Grants	100,000	647,100			Additional budget funded by grant
Unallocated Primary School Project	(157,000)				Proposed virement to fund projected costs
Morden Area Regeneration- Transportation Enhancements	(500,000)			500,000	Re-profiled in accordance with projected spend
Total	(1,007,00)	1,097,100	0	500,000	

#### 1. PURPOSE OF REPORT AND EXECUTIVE SUMMARY

1.1 This is the financial monitoring report for period 7, 31st October 2019 presented in line with the financial reporting timetable.

This financial monitoring report provides -

- The income and expenditure at period 7 and a full year forecast projection.
- An update on the capital programme and detailed monitoring information;
- An update on Corporate Items in the budget 2019/20;
- Progress on the delivery of the 2019/20 revenue savings

#### 2. THE FINANCIAL REPORTING PROCESS

- 2.1 The budget monitoring process in 2019/20 continues to focus on children's social care, which overspent in 2018/19 and continues to have budget pressures. There are also significant pressures on the Dedicated Schools Grant (DSG) which are being monitored.
- 2.2 Chief Officers, together with budget managers and Service Financial Advisers are responsible for keeping budgets under close scrutiny and ensuring that expenditure within

budgets which are overspending is being actively and vigorously controlled and where budgets are underspent, these underspends are retained until year end. Any final overall overspend on the General Fund will result in a call on balances; however this action is not sustainable longer term.

#### 2.3 2019/20 FORECAST OUTTURN BASED UPON LATEST AVAILABLE DATA

**Executive summary** – At period 7 to 31<sup>st</sup> October 2019, the year-end forecast is a net £1,068k underspend compared to the current budget. This excludes any monies due from the last year of the Business Rates London Pilot Pool.

**Summary Position as at 31st October 2019** 

Odminary i Osition as at					
	Current Budget 2019/20	Full Year Forecast (Oct)	Forecast Variance at year end (Oct)	Forecast Variance at year end (Sept)	Outturn variance 2018/19
	£000s	£000s	£000s	£000s	£000s
Department					
3A.Corporate Services	11,495	11,204	(291)	(342)	(2,511)
3B.Children, Schools and Families	61,361	62,573	1,212	1,581	2,271
3C.Community and Housing	63,747	63,713	(34)	(610)	(197)
3D.Public Health	0	12	12	12	0
3E.Environment & Regeneration	15,968	15,300	(668)	(820)	(1,526)
Overheads	0	0	0	0	(33)
NET SERVICE EXPENDITURE	152,570	152,802	232	(178)	(1,996)
3E.Corporate Items Impact of Capital on revenue budget Other Central budgets	10,481 (20,735)	10,332 (21,886)	(149) (1,151)	(149) (1,151)	403 (6,064)
Levies	949	949	0	0	0
TOTAL CORPORATE PROVISIONS	(9,305)	(10,605)	(1,300)	(1,300)	(5,661)
TOTAL GENERAL FUND	143,265	142,197	(1,068)	(1,478)	(7,657)
FUNDING					
Revenue Support Grant	0	0	0	0	0
Business Rates	(44,026)	(44,026)	0	0	0
Other Grants	(8,169)	(8,169)	0	0	0
Council Tax and Collection Fund	(91,070)	(91,070)	0	0	0
FUNDING	(143,265)	(143,265)	0	0	0
NET	0	(1,068)	(1,068)	(1,478)	(7,657)

The current level of GF balances is £13.778m and the minimum level reported to Council for this is £12.53m.

#### 3. DEPARTMENTAL SUMMARY OF CURRENT POSITION

#### **Corporate Services**

Division	2019/20 Current Budget	2019/20 Full year Forecast (October)	2019/20 Full Year Forecast Variance (October) £000	2019/20 Full Year Forecast Variance (September) £000	2018/19 Outturn Variance £000
Customers, Policy & Improvement	3,710	3,585	(125)	(139)	(246)
Infrastructure & Technology	11,795	12,076	281	269	(64)
Corporate Governance	2,438	2,310	(128)	(120)	(294)
Resources	5,887	5,813	(73)	(246)	(707)
Human Resources	1,919	2,149	230	230	16
Corporate Other	834	359	(476)	(336)	(1,216)
Total (Controllable)	26,583	26,292	(291)	(342)	(2,511)

#### Overview

At the end of period 7 (October) the Corporate Services (CS) department is forecasting an underspend of £291k at year end. The underspend forecast has reduced by £51k since period 6 (September).

#### Customers, Policy and Improvement - £125k under

Customer Contact is forecasting a £59k underspend due to lower than budgeted licence costs. There is a forecast underspend of £49k on Cash Collections, capturing future year savings early in 2019/20. The Translations Service has a forecast underspend of £24k, mainly as a result of additional income from internal translation requests compared to the budgeted amount and a vacancy within the team. Marketing and Communications have a £45k underspend forecast from less than budgeted spend on the council magazine and graphic design. A further £48k underspend is forecast on Community Engagement, this is a result of maternity leave in the team and other underspends on running costs.

A £19k overspend is forecast on the Registrars Service relating to various running cost budgets such as ground maintenance and marketing as well as a partially underachieved staffing saving in year (2019-20 CS05). This is partly offset by the overachievement of income; however, income for 19/20 is expected to be £61k less than that achieved in 18/19 due to the Home Office no longer providing additional work. Additionally, Press and PR are forecasting a £46k overspend due to the underachievement of income and the use of agency staff.

The forecast underspend in CPI has reduced by £14k since period 6. This is mainly due to an increased agency forecast within Press and PR.

#### Infrastructure & Technology - £281k over

I&T are forecasting overspends on Telecoms of £58k due to delays in the PABX telecoms implementation and £69k on the Professional Development Centre (Chaucer Centre) due to the underachievement of rental income. There is also a £200k overspend forecast for Microsoft Licences which is a best estimate of the cost at this stage, pending the outcome of a procurement exercise. Facilities Management are forecasting a £36k overspend reflecting the use of agency staff and only a partial achievement of a saving in year (2018-19 CS04) following a recent restructure of the energy team. Facilities are forecasting a further £51k overspend on the external fees account due to the use of additional agency staff during the year. The Business Systems Team is also forecasting an overspend of £82k due to recruitment costs, hardware purchases, IT licences and the underachievement of income.

Various underspends within the division are partly offsetting the above overspends. The Print and Post Room are forecasting a £40k underspend with a vacancy held in the team. The Corporate Print Strategy is forecasting a £54k underspend due to less than budgeted multifunctional device (MFD) costs. Additionally, Transactional Services are forecasting a £63k underspend resulting from the recovery of expenses in previous years and there is a £71k underspend forecast on Garth Road Archive Storage due to rental income.

The forecast overspend in I&T has increased by £12k since period 6. This is mainly due to an increased IT support and maintenance forecast in the Business Systems Team which is partly offset with increased room bookings income from the Professional Development Centre (Chaucer Centre).

#### Corporate Governance – £128k under

The underspend within Corporate Governance is formed of £21k from various running cost budgets held by the AD, £31k from Democracy Services largely due to vacancies and £15k running costs. A further £38k underspend is forecast in the Information Governance team due to vacancies and consultants budget not required in year. Additionally, Legal Services outside of SLLp are forecasting a £30k underspend due to expenditure budgets not required in year.

The South London Legal Partnership (SLLp) is forecasting a £10k deficit, of which £2k is attributable to Merton. The SLLp deficit has reduced from £66k in period 6 largely due to increased chargeable hours income from partners.

The forecast underspend on Corporate Governance has increased by £8k from the position at period 6. This is mainly due to the improved SLLp position.

#### Resources - £73k under

There are various underspends forecast within Senior Management, made up of the Chief Executive's budget (£40k under), Director of Corporate Services (£76k under) and AD Resources (£43k under) due to subscription and consultancy budgets not expected to be required in year.

Accountancy has a £87k overspend forecast on Corporate Accountancy and £9k overspend on the Budget Management Team largely due to agency spend.

A £80k overspend is forecast on the Financial Information System (FIS) team mainly due to additional system support costs, with a business case pending to review ongoing budget pressures within the team.

The Insurance and Treasury teams are forecasting an overspend of £103k due to property valuation fees ahead of a re-tendering of insurance contracts, partly offset by a recharge of staff time to the pension fund.

The Merton and Sutton Bailiff Services are forecasting to underspend by £116k due to additional income in excess of the budget. Benefits Administration is forecasting a £260k underspend mainly due to additional income from DWP for various schemes though this is in part offset by agency spend. There is a forecast overspend of £197k on Local Taxation Services due to various running costs and agency spend which is not fully offset by additional income relating to the cost of collection for NDR and council tax.

The forecast underspend in the Resources division has reduced by £172k compared to period 6. This is largely due to property valuation fees for insurance, increased agency spend in the Budget Management Team following appointment of interims to cover vacant posts, an increased forecast on the Financial Information System for system support and a reduced summons income forecast on local taxation services as the dates we can apply to courts for summonses has changed. These have been partly offset by reduced banking charges, reduced agency usage in Benefits Administration and an improved position on the Sutton Bailiff Service.

#### <u>Human Resources – £230k over</u>

Learning and Development is forecasting a £142k overspend due to recruitment costs as well as interim cover for the Head of Organisational Development and HR Strategy post. £57k of the L&D overspend relates to training, a review of the planned training for the rest of the year is being carried out and the forecast will be updated in line with this in the coming months. The overspend forecast in Learning and Development also includes an additional temporary resource to assist with implementing the new recruitment system.

The HR AD budget is also forecasting an overspend of £48k due to the interim cover of the Head of HR post and recruitment costs. A significant budget pressure within HR is from the Transactions budget which is currently forecasting a £75k overspend. This is due to a £15k budget pressure on DBS recharges to clients, which no longer include an internal admin charge as the work is carried out by the London Borough of Kingston, and the remainder relates to the shared payroll system and iTrent client team charges, also by the London Borough of Kingston. The underachievement of schools buyback income is also contributing to the HR overspend.

Payroll has an underspend forecast of £30k as a result of a restructure in year, which captures part of a future year saving early, and a vacancy held in the team.

Overall the HR overspend has remained at the same level since period 6.

#### Corporate Items - £476k under

The Housing Benefit Rent Allowances budget shows a forecast surplus of £1.23m on the account against a budgeted surplus of £1m. The additional surplus relates to a £500k underspend against the budget to top-up the bad debt provision, part offset by an overpayment recovery shortfall.

An additional surplus of £80k is forecast following the introduction of a scheme to recover old housing benefit debts which had previously been written off, due to new access to information from HMRC. The corporately funded items budget has a forecast underspend of £115k due to budget not expected to be required in year.

The Coroners Court is forecasting an overspend of £46k, incorporating a contingency for additional charges from Westminster. This part offsets with £40k additional income from the Magistrates court. A further £38k underspend is forecast on the pensions added years budget.

The forecast underspend on corporate items has increased by £138k since period 6 due to an increased recovery of old housing benefit debts and the recognition of budget not required in year on the corporately funded items account.

#### **Environment & Regeneration**

Environment & Regeneration	2019/20 Current Budget	Full year Forecast (Oct)	Forecast Variance at year end (Oct)	Forecast Variance at year end (Sept)	2018/19 Outturn Variance
	£000	£000	£000	£000	£000
Public Protection	(13,030)	(13,179)	(149)	30	(753)
Public Space	14,629	14,307	(322)	(515)	(1,449)
Senior Management	975	1,090	115	103	(17)
Sustainable Communities	8,230	7,917	(313)	(438)	694
Total (Controllable)	10,804	10,135	(669)	(820)	(1,525)

Description	2019/20 Current Budget £000	Forecast Variance at year end (Oct)	Forecast Variance at year end (Sept)	2018/19 Variance at year end £000
		£000	£000	
Overspend within Regulatory Services	640	<b>£000</b> 67	65	112
Underspend within Parking Services	(14,541)	(338)	(164)	(964)
Overspend within Safer Merton & CCTV	871	122	129	99
Total for Public Protection	(13,030)	(149)	30	(753)
Underspend within Waste Services	13,672	(127)	(239)	(1,611)
Underspend within Leisure & Culture	416	(254)	(253)	(222)
Overspend within Greenspaces	1,236	23	(57)	145
Overspend within Transport Services	(695)	36	34	239
Total for Public Space	14,629	(322)	(515)	(1,449)
Overspend within Senior Management & Support	975	115	103	(17)
Total for Senior Management & Support	975	115	103	(17)
Underspend within Property Management	(2,691)	(199)	(234)	368
Underspend within Building & Development Control	4	(73)	(119)	275
Underspend within Future Merton	10,917	(41)	(85)	51
Total for Sustainable Communities	8,230	(313)	(438)	694
Total Excluding Overheads	10,804	(669)	(820)	(1,525)

#### <u>Overview</u>

The department is currently forecasting an underspend of £669k at year end. The main areas of variance are Parking Services, Safer Merton & CCTV, Waste Services, Leisure & Culture, Senior Management & Support, and Property Management.

#### **Public Protection**

#### Parking Services underspend of £338k

The underspend is mainly as a result of additional penalty charge notices being issued, following the implementation of the ANPR system across the borough (£749k), and P&D income (£498k).

The section has a £1,900k saving this year relating to the review of parking charges, based on an October start date. Cabinet approved a revised set of charges in September and officers are preparing to follow the statutory order making process. The forecast reflects a prudent approach to the delayed implementation, and associated income of £950k.

#### Safer Merton & CCTV overspend of £122k

The section is forecasting to overspend on annual network and connection costs by £28k, and by c£40k on one-off CCTV upgrade and relocation costs. In addition, the CCTV section has a 2019/20 saving of £100k relating to charging local businesses for monitoring of their CCTV, which will not be achieved, coupled with the underachievement of its current income budget by £49k.

Elsewhere within the section, underspends on employees (£30k) and income contributions (£65k) are helping to partially mitigate these pressures.

The CCTV budgets are currently being reviewed by the Safer Merton & CCTV manager and the AD of Public Protection in order to mitigate these pressures, which may include an alternative saving being presented to Cabinet in due course.

#### **Public Space**

#### Waste Services underspend of £127k

The section is forecast to underspend on disposal costs by £559k. Following the introduction of the new wheelie bin service we have seen a significant reduction in the level of general refuse being collected and disposed of through our energy waste facility at Beddington, alleviating the need for landfill and the associated landfill tax charges.

Over this period, we have seen a 12% reduction in refuse, which equates to a monthly average reduction of over 500 tonnes per month this financial year. The main contributor to this success is the increase in food waste participation which has seen an increase of over 66% or 184 tonnes per month.

This underspend is being partially offset by an overspend on its waste collection and street cleansing contract of £275k. This is largely due to the internal debt charge of £676k for capital spend, along with recharges for additional services being undertaken by the service provider.

The section is also forecasting to overspend on its employee costs by £99k, which is mainly due to a delay in fully implementing a 2018/19 saving (ENR6 £200k), and the temporary employment of a Public Space Inspector which will be in place for six months to provide greater resilience in the monitoring of our service provider performance.

#### **Leisure & Culture underspend of £254k**

The forecast underspend is mainly as a result of the final year, under the previous contractual agreement, of the profit share arrangement with our service provider for the Leisure Centres Contract (£214k). Changes to this contract came into effect from 1<sup>st</sup> December 2018, which has

resulted in future guaranteed annual income, now being built into the Medium Term budget. Due to this guaranteed income the likelihood of future profit shares is now unlikely.

#### **Senior Management & Support**

#### Senior Management & Support overspend of £115k

The overspend relates to the parking review project currently being undertaken to analyse and develop the Council's staff travel plans and reduction in car use.

#### **Sustainable Communities**

#### **Property Management underspend of £199k**

The principal reason for the forecast underspend relates to exceeding the commercial rental income expectations by £716k, which includes £150k of one-off income from conducting the backlog of rent reviews in line with the tenancy agreements.

This is being partially offset by an overspend of £432k on premises related expenditure, in particular, utility and repairs & maintenance costs. In addition, a £102k overspend on supplies & services is being forecast, mainly relating to employment of consultants to progress rent reviews due to lack of internal resource, and valuations to support asset valuations.

#### **Children Schools and Families**

Children, Schools and Families	2019/20 Current Budget £000	Full year Forecast Oct £000	Forecast Variance at year end (Oct) £000	Forecast Variance at year end (Sep) £000	2018/19 Variance at year end £000
Education	24,894	25,173	279	310	(37)
Social Care and Youth Inclusion	19,571	21,343	1,772	2,128	3,211
Cross Department budgets	1,029	997	(32)	(30)	(20)
PFI	8,573	8,135	(438)	(459)	(354)
Redundancy costs	2,183	1,814	(369)	(368)	(529)
Total (controllable)	56,250	57,462	1,212	1,581	2,271

#### **Overview**

At the end of October Children Schools and Families forecast to overspend by £1,212m on local authority funded services, a reduction in overspend of £369k from September's outturn forecast. The pressure is mainly due to the volatile nature of placement and SEN transport budgets, and the current volume of CSC activity and Education, Health and Care Plan (EHCP) requests. Despite an increasing population, Merton has managed to hold steady our number of children in care through a combination of actions, which are detailed in the management action section below. However, EHCP numbers continue to rise from 1,941 in September to 1,957 in October, an increase of 16.

The CSF department received £500k growth for 2019/20 which was all allocated against the SEN transport cost due to the continuing pressure in this area.

#### **Local Authority Funded Services**

The table below details the significant budget variances identified to date:

Description	Budget £000	Oct £000	Sep £000	2018/19 £000
Procurement & School organisation	594	(202)	(200)	(411)
SEN transport	4,705	1,097	1,097	1,223
Early Years services	3,117	(216)	(206)	(349)
CWD team staffing	571	(72)	(72)	(88)
Internal legal hard charge	543	(133)	(144)	(32)
Other small over and underspends	15,364	(195)	(165)	(380)
Subtotal Education	24,894	279	310	(37)
Fostering and residential placements (ART)	7,111	696	696	1,057
Un-accompanied asylum seeking children (UASC)	75	281	551	488
Community Placement	0	385	385	500
No Recourse to Public Funds (NRPF)	21	141	141	301
MASH & First Response staffing	1,618	311	267	354
Legal costs	526	224	209	280
Other small over and underspends	10,220	(266)	(121)	231
Subtotal Children's Social Care and Youth Inclusion	19,571	1,772	2,128	3,211

**Education Division** 

The procurement and school organisation budget is forecast to underspend by £202k because of lower spend on revenuisation budgets. This budget relates to the revenue cost of construction projects and is affected by slippage of capital schemes. The majority of this is used for temporary

classrooms usually required due to rising pupil demand when it is not viable to provide permanent buildings.

The SEN transport budget is forecast to overspend by £1.097m. The forecast for maintained school taxis is £3.569m, circa £284k more than last year. This is our best estimate based on the information available at the end of October. The current estimated cost includes a small forecast for new placements that may be required towards the end of the year. There is a risk that this cost can increase more than currently allowed for as we have seen a major increase in the number of EHCPs, although not all plans will necessarily be eligible for support under Merton's transport policy. To support the cost pressure in this area, the £500k growth allocated to the department in 2019/20 has been allocated against this budget. However, this has been insufficient to cover the full extent of the growth in this area.

As part of management action to reduce the overall in-year departmental overspend, where possible in the Early Years' service, recruitment to vacancies is being delayed. At the end of September this is estimated to deliver a £216k underspend.

The Children with Disabilities (CWD) team, which transferred to the Education division this year, is holding vacant posts which is expected to deliver a £72k underspend in the current financial year. Some of this underspend is being used to offset agreed social work activities in the fostering service.

The internal legal hard charging budget is estimated to underspend by £133k. This forecast is based on spend to date and will fluctuate if usage increases towards year-end.

There are various other small over and underspends forecast across the division netting to a £195k underspend. These combine with the items described above to arrive at the total divisional overspend forecast of £279k.

#### Children's Social Care and Youth Inclusion Division

At the end of October Merton had 161 looked after children (LAC). This is a decrease of 3 children from September. The numbers of Looked after Children (LAC) in Merton remain relatively stable and we continue to maintain relatively low levels of children in care as detailed in the table below:

Overview	2015/16	2016/17	2017/18	2018/19
Number of children in care as at 31st March	163	152	154	160
Of which UASC	22	20	28	34
Rate per 10,000	35	33	33	34
London Rate	51	50	49	tbc
England Rate	60	62	64	tbc

The complexity of a significant proportion of cases is causing cost pressures as detailed below.

		Oct	Variance		Placer	nents
	Budget	forecast	Oct	Sep	Oct	Sep
Service	£000	£000	£000	£000	No	No
Residential Placements	2,305	2,005	(300)	(300)	15	15
Independent Agency	1,753	1,953	200	200	42	41
Fostering						
In-house Fostering	993	1,697	704	704	70	68
Secure accommodation	138	138	0	0	0	1
Mother and baby	103	103	0	0	0	1
Supported lodgings/housing	1,819	1,911	92	92	61	58
Total	7,111	7,807	696	696	188	184

The ART service seeks to make placements with in-house foster carers wherever possible and in line with presenting needs, however, the capacity within our in-house provision and the needs of some looked after children mean that placements with residential care providers or independent fostering agencies are required. Some specific provision is mandated by the courts.

The placement forecasts includes a prediction of costs expected for known placements as well as an estimated cost for movement in placements, including new cases, expected during the year. These assumptions are reviewed and updated every month and estimates adjusted accordingly to provide our best estimate of full year costs.

- The Residential placement expenditure is forecast to underspend by £300k at the end of the financial year. We currently have 15 residential (including 10 respite).
- The Independent Agency Fostering expenditure is forecast to overspend by £200k. We currently have 42 placements, an increase of one placement from last month. The cost difference of the increased placement is contained within the expected movement built into the full year estimated cost.
- The In-house Foster carer expenditure is forecast to overspend by £704k. We currently have 70 placements. There has been 2 new placements during October. The cost difference of this change in placements is contained within the expected movement built into the full year estimated cost.
- The Youth Justice secure accommodation expenditure is projected to spend to budget in October. We currently have no placements but are forecasting for additional placements expected by the end of financial year.
- The mother and baby assessment unit expenditure is forecast budget for the current year.
   We currently have no placements but are forecasting for additional placements expected by the end of financial year.
- We are forecasting that the budget for the semi-independent accommodation and supported lodgings/housing placements will overspend by £92k in October. There has been 5 new placements while 2 placements ended. The cost difference of this change in placements is contained within the expected movement built into the full year estimated cost.
- At the end of October, UASC placements and previous UASC that are now Care Leavers were forecasting to overspend by £273k, down from £551k in September. This is mainly due to an increased forecast in UASC grant expected based on the latest information available.

		Oct	Variance		Placements	
Service	Budget £000	forecast £000	Oct £000	Sep £000	Oct No	Sep No
Independent Agency Fostering	380	496	116	111	12	13
In-house Fostering	325	685	360	660	33	32
Supported lodgings/housing	570	675	105	505	24	24
UASC grant	(1,200)	(1,500)	(300)	(725)		
Total	75	356	281	551	69	69

At the end of October, we had 35 placements for UASC young people under 18. Of these, 33 were placed in foster care and 2 in semi-independent accommodation. The administration's commitment (in line with other London Labour Councils) for Merton is 37 (0.08% of the child population). We receive UASC grant towards these placements although it is not sufficient to cover the full cost of placement, subsistence and social work intervention.

Merton had 42 young people aged 18+ who were formerly UASC in our care at the end of September, 12 in foster care, 22 in semi-independent accommodation and 8 who received non-accommodation related support. Once UASC young people reach age 18, we retain financial responsibility for them as Care Leavers until their immigration status is resolved.

We are currently forecasting to 'over-achieve' our projected UASC grant income by £300k. The grant income is offset against the additional costs incurred through having higher numbers of UASC in our care.

We are estimating a £385k spend on the un-budgeted community placement for the current financial year. This includes a £485k estimated cost for 2019/20 reduced by an over accrual in 2018/19 of £100k. The figure is our best current estimate and is subject to change as the case is extremely complex and regularly reviewed. Forecast costs are currently based on an interim arrangement in place while further work is undertaken to secure the right long term support arrangements, although it may not be possible to establish permanent arrangements until the young person is an adult.

The NRPF budget is forecast to overspend by £141k in the current financial year. This is £160k less than last year's overspend. The NRPF worker is working closely with housing colleagues to manage cases as they arise and also reviews historic cases to identify ones where claimant circumstances have changed and they can therefore be stepped down from services. We continue to use the Connect system to progress cases and continue to review open cases with the aim to limit the cost pressure on the council. Strong enquiry and assessment approaches have resulted in a reduction of overall numbers from a peak of 30 in 2016/17 to a current caseload of 6 families where we support 9 children with accommodation and 6 with subsistence.

We are forecasting to overspend by £311k on the MASH and First Response teams' staffing costs. This is because the team is covering 11 vacancies out of an establishment of 30 with agency staff due to difficulty in recruiting permanent members of staff in this area.

Legal costs are forecast to overspend by £224k, up from £209 in September. This cost relates to third party legal fees including Counsel, court and medical fees as well as independent expert witness and Family Drug and Alcohol Court (FDAC) costs. The investment in the FDAC is intended to reduce placement costs due to fewer children coming into care. The evidence is that this is effective in those cases that go through the FDAC process, but that this is more than offset by increases in other placement costs.

There are various other small over and underspends forecast across the division netting to a £266k underspend. These combine with the items described above to arrive at the total divisional forecast overspend of £1.772m.

## **Dedicated Schools Grant (DSG)**

DSG funded services are forecast to overspend by £10.359m, an increase of £367k over last month. The DSG had a cumulative overspend of £2.909m at the end of 2018/19. The overspend in the current financial year will be adding to this balance, currently estimated at £13.268m. In light of this and the wider impact on the MTFS over the next four years, there will be a separate report on the DSG to Cabinet in January 2020.

The main reason for the variance relates to a £6.639m overspend on Independent Day School provision. This is a £117k increase from September 2019. The reason for the increase is the increase in placements from 257 in September to 261 in October. Based on past years' experience, we would expect this number to increase further towards the end of the year. We are seeking to increase the number of local maintained special school places in the borough, in order to reduce these costs, but it will take time to bring these additional places on stream. At present the annual

increase in the number of EHCPs significantly exceeds the number of additional special school places we are able to create in the borough. Based on the number of new EHCPs still being awarded following assessment, we would expect this cost to still increase towards year-end and the £13.268m cumulative deficit to increase further.

Other overspends include £772k on EHCP allocations to Merton primary and secondary schools, £1.791m on EHCP allocations to out of borough maintained primary, secondary and special schools, and £1.236m on one-to-one support, OT/SLT and other therapies as well as alternative education.

The table below shows the increase in number of EHCPs over the past 4 years since the entitlement changed following the implementation of the Children and Families Act. At the end of October 2019 there were 1,957 EHCPs, a 14% increase year to date.

Type of Provision		Jan 2016 Total Statements and EHCPs		Jan 2017 Total Statements and EHCPs		Jan 2018 Total Statements and EHCPs		Jan 2019 Total Statements and EHCPs	
	No	%	No	%	No	%	No	%	
Early Years (inc. Private & Voluntary Settings)	0	0%	1	0%	7	0%	7	0%	
Mainstream Schools (inc. Academies)		39%	461	37%	526	35%	584	34%	
Additional Resourced Provision		10%	111	9%	116	8%	125	7%	
State Funded Special Schools		33%	388	31%	416	27%	440	26%	
Independent Schools	132	12%	153	12%	176	12%	228	13%	
Post 16 College and traineeships	25	2%	93	7%	183	12%	212	12%	
Post 16 Specialist	10	1%	25	2%	44	3%	37	2%	
Alternative Education	15	1%	10	1%	22	1%	28	2%	
No placement (including NEET)		0%	0	0%	28	2%	51	3%	
Total	1075 100%		1242	100%	1518	100%	1712	100%	
Change over previous year				16%		22%		13%	

There are various other smaller over and underspends forecast across the DSG netting to a £79k underspend which, combined with the items above, equates to the net overspend of £10.359m. This will be added to Merton's negative reserve and conversations continue with government over the funding of this.

We continue to keep abreast of proposed changes to the National Funding Formula, especially in relation to risks associated with services currently funded by de-delegated elements of the DSG. We are also working with other authorities on the deficit DSG issue and await the response to the national consultation relating to the treatment of DSG deficits.

The Early Years block of the DSG is normally adjusted in the July following the end of the financial year as it is based on January census information. We are therefore not in a position to estimate this adjustment until year-end. For 2018/19 this additional grant was £338k.

Merton was required to return to the DfE a Deficit Recovery Plan for the DSG, which is a 5-year plan, taking us up to 2023/24. A full update will be included in a separate report on the DSG which is planned for Cabinet in January 2020.

Although the pressures on the high needs block are clear from the budget monitoring figures highlighted above and continue into 2019/20 and beyond, some schools are also having trouble in setting balanced budgets with the funding provided to them through the funding formula. The Finance Service monitors this closely, and before any deficit budget is agreed, work is undertaken with the school to ensure they are maximising every opportunity to reduce costs and spend wisely. The number of schools setting deficit budgets has reduced from 14 in 2018/19 to 13 in 2019/20. There are various reasons for schools requiring to set deficit budgets including unfunded non-teacher pay increases, increased costs relating to children that require additional support but do not

meet statutory thresholds for additional funding, reduction in pupil numbers and reduced levels of reserves that schools would previously have used to balance their budgets. Total school balances, including capital balances, did however increase last year.

Merton has been working in conjunction with Association of Directors for Children's Services (ADCS), Society for London Treasurers (SLT), London Councils and the Children's Commissioner to lobby Central Government for additional funding. All commissioned analysis shows that the funding shortfall is a national issue that requires additional grant funding.

## **Management action**

#### Staffing report

We continue to reduce the use of agency by imposing a three month recruitment drag, where appropriate, for non-social work posts. We continue to prioritise meeting our statutory duties when determining whether recruitment drag may be applied to any vacant post. Children's Social Care and Youth Inclusion are currently reviewing the distribution of social work staffing to ensure workloads in the MASH and First Response Service are at a level that supports recruitment and retention of permanent staff.

#### **Placements**

We continue to use the Panel processes to ensure that spending on IFAs instead of in-house placements can be justified, as well as continuing our scrutiny on residential children's home placements.

Our ART Fostering Recruitment and Assessment team is continuing to recruit new foster carers who will offer locally based placements with a campaign targeted at attracting foster carers for teenagers and UASC young people. We have recruited 5 new foster carers this year so far and are taking 3 families to the November panel. However, the target for this financial year is to recruit 20 new foster carers and we are therefore behind target.

Our aim is to slow down the increase in more expensive agency foster placements. In addition, we are implementing actions to retain our experienced existing foster carers such as increasing the support offer to them through the trauma based training and support to enable them to take and retain children with more challenging behaviours in placement and implementing the Mockingbird Model. We are also targeting our recruitment to increase our number of in-house mother and child foster placements.

Our ART Placement service is working with providers to establish more local provision and offer better value placements to the Council. We continue to convene the Semi-Independent Accommodation (SIA) Panel which will record costs incurred. We are working to identify our Housing Benefit payments and what we should be getting and what are the actuals received. This work is continuing with the aim to further reduce under-achievement of housing benefits during this year.

We have contracted with a provider to block purchase five independent units for care leavers aged 18+ to act as a step down into permanent independent living. Building on these cost reductions, we expect to be able to procure further placements of this type in 2019/20 and 2020/21.

We have updated our Staying Put policy for young people aged 18+ to enable them to remain with their foster carers in line with statutory requirements and as recommended by Ofsted in our inspection. However, the increased use of Staying-Put for young people aged 18+ impacts on available placements for younger teenagers, therefore highlighting again the need for targeted recruitment for foster carers for teenager and UASC young people. We continue to focus our foster carer recruitment on carers for teenagers to mitigate these potential additional costs.

Our average placements costs against each budget code are reported each month. Due to the low numbers in UASC independent agency (non-grant) placements and secure accommodation units, small changes in numbers result in big variations in the average weekly unit costs as detailed in the following table.

	Weekly cos	t 2019-20						
							Movement from last	
	May	June	July	Aug	Sep	Oct	month	Oct
Description	£	£	£	£	£	£	£	No
ART Independent Agency Fostering	879	854	889	896	922	910	-11	42
ART In-house Fostering	438	443	430	432	441	420	-21	70
UASC Independent Agency (Grant)	822	822	821	864	819	818	-1	10
UASC In house Fostering (Grant)	410	388	452	451	450	482	9 31	23
UASC Independent Agency (Non-Grant)	802	802	802	802	661	599	-62	2
UASC In house Fostering (Non-Grant)	409	417	405	393	402	420	17	10
ART Residential Placements	3,919	3,887	3,886	3,916	3,925	3,870	-56	15
ART Secure Accommodation	1,323	1,890	1,890	2,457	1,984	1,804	-181	0
ART Mother & Baby Unit	4,204	4,204	3,401	3,306	3,306	3,405	99	0
Supported Housing & Lodgings (Art 16+ Accommodation)	611	619	627	619	683	687	4	61
Supported Housing & Lodgings - UASC (Grant)	788	736	687	687	771	708	-63	2
Supported Housing & Lodgings - UASC (Non Grant)	451	410	400	428	432	436	4	22

## Children with additional needs

We are working with colleagues in CCGs through the tripartite process in order to secure appropriate health contribution to funding for children with complex needs, particularly through continuing healthcare (CHC) funding. This is an area we need to improve with closer working with the CCG a focus going forward. This will mainly affect the CWD budget as many of the children discussed will be placed at home with shared packages of care. Details of any arrangements made will be recorded and reflected in budget returns.

We have tried to reduce costs associated with SEND transport through a number of strategies but this is a continuing challenge with the increasing numbers of children eligible for this service. Strategies introduced include: the introduction of a dynamic taxi purchasing system; the reprovisioning of taxi routes to ensure best value for money; the introduction of bus pick up points where appropriate; promotion of independent travel training and personal travel assistance budgets where this is option is cheaper.

We have a multi-agency SEND panel providing strategic oversight of the statutory assessment process to ensure that at both a request for assessment stage and the agreement of a final EHCP, criteria and thresholds are met and the best use of resources is agreed.

To limit the increased costs, to the DSG High Needs block, of the increased number of children with EHCPs we have expanded existing specialist provision and have approved a contract to expand Cricket Green special school. We have increased Additionally Resourced Provision (ARP) in Merton mainstream schools and have further plans for new ARP provision and expansion of existing bases. Additional local provision should also assist with minimising increases to transport costs.

We are also part of a South West London consortium, which uses a dynamic purchasing system for the commissioning of specialist independent places, this enables LAs together to challenge any increases in cost and ensure best value for money in the costs of these placements, although there is evidence that other LAs are not making best use of this and it is likely to be decommissioned.

#### **New burdens**

There are a number of duties placed on the Local Authority that have not been fully funded or not funded at all through additional burdens funding from Central Government. Excluding the cost of these duties would leave a net departmental overspend of £698k, however that figure masks

substantial one off windfalls and non-recurrent and recurrent management action. The table below highlights the continued estimated overspends relating to these unfunded duties:

Description	Budget £000	Oct overspend forecast £000	Sep overspend forecast £000	2018/19 over £000
Supported lodgings/housing- care leavers	1,819	92	92	52
Supported lodgings/housing- UASC	570	105	505	774
UASC	705	476	771	211
No Recourse to Public Funds (NRPF)	21	141	141	301
UASC grant	(1,200)	(300)	(725)	
Total	1,915	514	784	1,338

The above table summarises the placement cost in relation to additional burdens. On top of these costs there will also be staffing costs to supporting these cases.

Following changes introduced through the Children & Social Work Act, local authorities took on new responsibilities in relation to children in care and care leavers. Local authorities are required to offer support from a Personal Adviser to all care leavers to age 25. There has been no on-going funding for the additional work required.

#### Other unfunded burdens include:

- The increase in the age range of EHCPs, particularly for those young people aged 18-25, due to legislation changes, which is causing cost pressures in both the general fund (in education psychology and SEN transport) and the DSG (High Needs Block costs relating to most EHCP services);
- New statutory duties in relation to children missing from education have increased the cases dealt with by the Education Welfare Service by 79% (from 290 in the 6 months from September to March 2016 to 519 in the same 6 months the following year and the level of referrals has remained at this level).
- SEND tribunals will cover all elements of children care packages, not just education.
- New requirement of social work visits to children in residential schools and other provision.

Further new burdens are expected for 2019/20 including the DfE requirement for new assessment process for all social workers (National Assessment and Accreditation System).

## **Community and Housing**

#### Overview

Community and Housing is currently forecasting an under spend of £22k as at October 2019. The department continues to have under and over spends in a number of its services except in Merton Adult Learning which continues to forecast a breakeven position.

## **Community and Housing Summary Outturn Position**

Community and Housing	2019/20 Current Budget £000	2019/20 Forecast Spend £'000	2019/20 Forecast Variance (Oct'19) £000	2019/20 Forecast Variance (Sept'19) £000	2018/19 Outturn Variance £000
Access and Assessment	45,199	44,732	(467)	(907)	(258)
Commissioning	4,438	4,334	(104)	(91)	(5)
Direct Provision	4,706	4,774	68	77	6
Directorate	1,142	1,454	312	255	90
Adult Social Care	55,485	55,294	(191)	(666)	(167)
Libraries and Heritage	2,186	2,254	68	72	45
Merton Adult Learning	(8)	(8)	0	0	0
Housing General Fund	1,905	1,994	89	(16)	(73)
Other Services Sub-total	4,083	4,240	157	56	(28)
Public Health	(148)	(136)	12	12	0
Grand Total Controllable	59,420	59,399	(22)	(598)	(195)

# Adult Social Care Access & Assessment - £467k underspend

This service is currently forecasting an underspend of £467k as of October 2019 This change in forecast is mainly due an increase in gross placements, and an increase in forecasted salaries especially in the Mental Health Team to cover sickness and to increase the team capacity on a temporary basis.

The net underspend is largely due to savings for 2020/21 being achieved in advance, which is therefore a one off position and will be netted off once the saving is removed from the budget in the new financial year. It is also important to note that included in Adult Social Care income is £300k Independent Living Fund (ILF) grant, which ceases next year.

Winter planning is well underway with health partners. A difficult period is expected given that the NHS has experienced significant pressures over the summer. The department is investing the Winter Grant in additional capacity for assessments and care, and in the voluntary sector with the Winter Warm project.

# The table below shows significant movement in budget variances in the Access & Assessment division

Access & Assessment	Forecast Variance Oct'19 £000	Forecast Variance Sept'19 £000	Outturn Variances March 19 £000
Underspend on Concessionary Fares-(taxicards scheme)	(91)	(92)	(42)
Equipment	99	70	95
Other- Incl. Employee Related & Premises	99	(48)	(104)
Placements & Placements Other	1,776	1,513	1,111
Income (IBCF & ILF, Client Contribution)	(2.350)	(2,350)	(1,318)
Total Controllable	(467)	(907)	(258)

## **Direct Provision-£68k overspend**

This service is currently forecasting an overspend of £68k which is a reduction of a further £9k since September 2019.

The service continue to overspend on salaries at Meadowsweet, JMC and the Supported living services.

Overspends in direct provision continues to be of concern and is subject to further investigation. There are some areas where the budgets are not aligned to real costs and will be addressed in setting the 2020/21 budget. There is a misalignment between capacity and usage in day care that needs to be addressed as part of the review of the local offer. However, there are also concerns about the sickness levels in some units which are causing additional costs. These are being addressed through management action with individuals and through deploying staff across the homes to cover shifts. We are trialling the use of day service staff to cover some residential shifts.

## **C&H-Other Services**

#### Libraries-£68k overspend

The library service is currently forecasting an overspend of £68k which is a reduction of £4k since September. Increases in the September budget monitoring report were investigated and forecast corrected.

The current overspend and slight reduction since September is due to a combination of items, such as an increase in building related expenditure, reduction in salary forecasts and increase in expected income from lettings

Merton Adult Learning continues to forecast a breakeven position.

## Housing - £89k overspend

The Housing service is currently forecasting an overspend of £89k as at October 2019 which is an increase £105k since September 2019. This is due a reduction in the forecasted income from housing benefit, client contributions in temporary accommodation and other an increase in forecasted salary in the Housing Environmental Team. The service will investigate the fluctuations in clients contribiution levels to acertain the reasons for the monthly variations.

The housing enforcement budget reflects the increased capacity within the team to allow the service to work with private Landlords and their agents to improve housing conditions in the borough and to take a robust approach to housing enforcement. This has proved to be successful and in recent months we have seen three prosecutions against Landlords who have flouted the Law. This enforcement approach is a central plank to the work of the team and contributes to improving housing conditions in the borough.

The temporary accommodation budget continues to fluctuate to reflect numbers of households being admitted into temporary accommodation, numbers of households leaving temporary accommodation and the income received from households living in temporary accommodation via Housing Benefit.

Housing benefit Income and subsidy costs are affected by the fluctuation in the number of households accessing the service in accordance with the provisions of the Housing Act.

Since the introduction of the Homelessness Reduction Act 2017 (HRA), the service is required by statute to deliver homelessness prevention activities (now referred to as 'Prevention & Relief Duties'). Accordingly, the prevention of homelessness remains a central plank to the work of the team and contributes to the wider council prevention agenda, which is seeking to ensure that households are able to continue to occupy their homes and avoid the trauma that a homelessness episode brings. It is also the case that the service is required to deliver outcomes to the rough sleeper population in line with MHCLG and the GLA requirements.

The service, in partnership with ST Mungo's, and grant funding from the MHCLG, has successfully opened a rough sleeper's hub, located in the Mitcham area. The hub provides 18 bed spaces for those most entrenched rough sleepers. As part of services these individuals will have their housing and support needs assessed and appropriate pathways drawn up so as to minimise the risk of their returning to rough sleeping.

The hub is one of a number of initiatives that are being developed following successful applications to MHCLG for grant funding. These include:-

Rough Sleeping Initiative, Rapid Rehousing Pathway, Controlling Migration Fund, And Outreach Rapid Response Team. These projects are all in progress and will contribute to the reduction of vulnerable rough sleepers sleeping

#### Prevention Activities undertaken as part of the New Burdens for Housing

Activities undertaken to prevent homelessness:-

- Rent rescue
- Rent Deposits
- Landlord liaison and negotiation with excluder
- · Referrals to landlords, hostels and supported housing providers
- Legal advice on security of tenure, i.e. non-compliant s21 Housing Act 1988 notices
- Advice on prevention from eviction and landlord harassment
- Advice on income maximisation and welfare benefits

The table below shows the number of homelessness prevented to October 2019.

Period	Homelessness Prevention Targets 2019-20
Full Year Target	450
Target YTD	263
Achieved-Apr'19	57
Achieved-May'19	86
Achieved-June'19	118
Achieved-July'19	152
Achieved-Aug'19	193
Achieved-Sept'19	233
Achieved-Oct'19	273

The service has exceeded its target to date and it is expected to over achieve its annual prevention target.

## **Analysis of Housing and Temporary Accommodation Expenditure**

The table below shows the analysis of housing expenditure to October 2019.

Housing	Budget 2019/20	Forecast (Oct'19)	Forecast Variances (Oct'19)	Forecast Variances (Sept'19)	Outturn Variances (March'19)
	£000	£'000	£'000	£000	£000
Temporary Accommodation- Expenditure	2,368	2,961	593	593	562
Temporary Accommodation- Client Contribution	(140)	(448)	(308)	(362)	(518)
Temporary Accommodation- Housing Benefit Income	(2,005)	(2,449)	(444)	(503)	(26)
Temporary Accommodation- Subsidy Shortfall	322	1,042	720	766	455
Temporary Accommodation- Grant	0	(450)	(450)	(450)	(531)
Subtotal Temporary	E 4.4	CEC	440	45	(FO)
Accommodation	544	656	112	45	(58)
Housing Other Budgets-					
Over/(under)spend	1,361	1,338	(23)	(61)	(15)
Total Controllable	1,905	1,994	89	(16)	(73)

## Temporary Accommodation (TA) movement to October 2019

The data below shows the total number of households (i.e. families and single occupants) in temporary accommodation as at October 2019.

Temporary Accommodation	Numbers IN	Numbers OUT	Total for the Month	2018/19
Mar'17	-	-	186	
Mar'18	16	16	165	
Mar'19	15	11	174	
April'19	15	11	178	170
May'19	15	16	177	175
June'19	11	18	170	172
July'19	16	20	166	175
Aug'19	16	14	168	176
Sept'19	14	13	169	174
Oct'19	17	12	174	168

## Public Health - £12k overspend (No Change)

During October this service adjusted its forecast to reflect pension adjustments, increase in the Health & Wellbeing Project cost and a decrease in legal costs but has maintained a forecasted overspend of £12k.

## **Corporate Items**

The details comparing actual expenditure up to 31 October 2019 against budget are contained in Appendix 2. Based on expenditure and income as at 31 October 2019 there is an underspend of £1.300m forecast on corporate items as summarised in the following table:-

Corporate Items	Current Budget 2019/20 £000s	Full Year Forecast (Oct.) £000s	Forecast Variance at year end (Oct.) £000s	Forecast Variance at year end (Sep.) £000s	Outturn Variance 2018/19 £000s
Impact of Capital on revenue budget	10,481	10,332	(149)	(149)	403
Investment Income	(664)	(1,143)	(479)	(479)	(364)
Pension Fund	3,279	3,179	(100)	(100)	(254)
Pay and Price Inflation	200	200	0	0	(1,122)
Contingencies and provisions	3,560	3,232	(327)	(327)	(3,366)
Income Items	(1,503)	(1,749)	(245)	(245)	(956)
Appropriations/Transfers	(2,704)	(2,704)	0	0	(6)
Central Items	2,168	1,017	(1,151)	(1,152)	(6,068)
Levies	949	949	0	0	0
Depreciation and Impairment	(22,903)	(22,903)	0	0	4
TOTAL CORPORATE PROVISIONS	(9,305)	(10,605)	(1,300)	(1,300)	(5,661)

Although there is no change to the forecast variance of £1.300m at year end, the figures in the table above have been adjusted to reflect the transfer of the following amounts, where budgets are planned to be available, to the Spending Review Reserve

	£000
Excess Inflation provision	250
Contingency	500
Apprenticeship Levy	200
Revenuisation and miscellaneous	300
Total	1,250

The addition of these amounts will increase the balance on the Spending Review Reserve to £5.745m.

## 4 Capital Programme 2019-23

4.1 The Table below shows the movement in the 2019/23 corporate capital programme since the last meeting of Cabinet:

Depts	Current Budget 19/20	Variance	Revised Budget 19/20	Current Budget 20/21	Variance	Revised Budget 20/21	Revised Budget 21/22	Variance	Revised Budget 21/22	Revised Budget 22/23	Variance	Revised Budget 22/23
CS	9,669	(250)	9,419	26,328	250	26,578	4,245		4,245	16,075		16,075
С&Н	1,196	(100)	1,096	1,118	847	1,965	913		913	882		882
CSF	9,204	39	9,243	5,816	(30)	5,786	3,150		3,150	1,900		1,900
E&R	14,593	(504)	14,089	8,379	0	8,379	7,504		7,504	4,401	500	4,901
TOTAL	34,662	(816)	33,846	41,641	1,067	42,709	15,812	0	15,812	23,258	500	23,758

4.2 The table below summarises the position in respect of the 2018/19 Capital Programme as at October 2019. The detail is shown in Appendix 5.

	Actuals	Budgeted Spend to Date	Variance to Date	Final Budget	Final Forecast 2019/20	Full Year Variance
Corporate Services	1,658,728	2,211,180	(552,452)	9,418,690	9,244,186	(174,504)
Community and Housing	501,952	428,700	73,252	1,096,240	1,096,240	0
Children Schools & Families	5,582,849	4,190,203	1,392,647	9,242,400	9,106,765	(135,635)
Environment and Regeneration	3,242,322	5,490,075	(2,247,753)	14,089,060	14,069,055	(20,005)
Total	10,985,851	12,320,158	(1,334,306)	33,846,390	33,516,246	(330,144)

- a) <u>Corporate Services</u> All budget managers are projecting a full spend against budget, apart from Customer Contact which is currently showing in year slippage of £324k slippage. Two budget have been re-profiled from 2019-20 to 2020-21, these are Business Systems Capita Housing £100,000 and Customer Contact £150,000, both changes reflect expected spending patterns.
- b) <u>Community and Housing</u> All budget managers are projecting a full year spend. West Barnes Library Re-Fit has been re-profiled to 2020-21 (£200k) and £747k has been added to Disabled Facilities Grants (£100k in 2019-20 and £647 in 2020-21) funded by grant income.

c) Children, Schools and Families – Officers are currently projecting in year slippage of £136k (£87k in Primary, £29k Secondary and £19k in SEN). The following amendments have been made to the budget this month

Scheme	2019/20 Budget	2020/21 Budget
Children, Schools and Families		
Unallocated Primary School Project	(157,000)	
West Wimbledon capital maintenance	20,000	
Hatfeild capital maintenance	18,560	
Garfield capital maintenance	34,000	
Abbotsbury capital maintenance	113,000	
Gorringe Park capital maintenance	55,000	
Haslemere capital maintenance	(34,000)	
Liberty capital maintenance	15,000	
Lonesome capital maintenance	55,000	
Sherwood capital maintenance	(15,000)	
William Morris capital maintenance	(83,000)	
Harris Academy Morden	(38,560)	
Rutlish capital maintenance	18,570	
Perseid capital maintenance	30,000	(30,000)
Cricket Green capital maintenance	7,000	•
Total	38,570	(30,000)

<sup>\*</sup> Requires Cabinet approval

d) <u>Environment and Regeneration</u> – Officers are projecting full spend on all budgets apart from Alleygating which is showing an underspend of £20k. The following three adjustments have been made to the department's budget this month:

Scheme	2019/20 Budget	2022/23 Budget
Morden Area Regeneration- Transportation Enhancements*	(500,000)	500,000
Highways & Footways - Safer Walking Routes	(2,000)	
Highways & Footways - School part time closure	(2,380)	
Total	(504,380)	500,000

<sup>\*</sup> Requires Cabinet approval

4.3 The table below summarises the movement in the Capital Programme for 2019/20 since its approval in March 2019 (£000s):

Depts.	Original Budget 19/20	Net Slippage 2018/19	Adjustments	New External Funding	New Internal Funding	Re- profiling	Revised Budget 19/20
Corporate Services	28,857	1,686			60	(21,184)	9,419
Community & Housing	971	225				(100)	1,096
Children Schools & Families	10,203	566		594	50	(2,170)	9,243
Environment and Regeneration	13,498	404		394	359	(566)	14,089
Total	53,529	2,881	0	988	469	(24,020)	33,846

4.4 The table below compares capital expenditure (£000s) to October 2019 to that in previous years':

Depts.	Spend To October 2016	Spend To October 2017	Spend to October 2018	Spend to October 2019	Variance 2016 to 2019	Variance 2017 to 2019	Variance 2018 to 2019
CS	279	1,386	2,991	1,659	1,380	273	(1,333)
С&Н	1,155	392	492	502	(653)	110	10
CSF	3,144	2,746	3,565	5,583	2,439	2,837	2,018
E&R	7,201	6,332	6,581	3,242	(3,959)	(3,090)	(3,339)
Total Capital	11,779	10,856	13,630	10,986	(793)	130	(2,644)

Outturn £000s	30,626	32,230	31,424	
Budget £000s				33,846
Projected Spend October 2019 £000s				33,516
Percentage Spend to Budget				32.46%
% Spend to Outturn/Projection	38.46%	33.68%	43.37%	32.78%
Monthly Spend to Achieve Projected C	utturn			4.506
£000s				4,506

4.5 October is seven months into the financial year and departments have spent just over 34% of the budget. Spend to date is lower than two of the three previous financial years shown.

Department	Spend To September 2019 £000s	Spend To October 2019 £000s	Increase £000s
CS	1,131	1,659	528
С&Н	414	502	88
CSF	4,752	5,583	831
E&R	2,851	3,242	391
Total Capital	9,148	10,986	1,838

4.6 During October 2019 officers spent £1.838 million, which highlights that it is highly unlikely that a projected Authority wide spend of just under £33 million will be achieved, but funding has been based on 88.5% being achieved. Time will continue to be spent with budget managers to re-profile budgets into subsequent financial years.

## 5. DELIVERY OF SAVINGS FOR 2019/20

Department	Target Savings 2019/20	Projected Savings 2019/20	Period 7 Forecast Shortfall	Period Forecast Shortfall (P6)	Period 6 Forecast Shortfall	2020/21 ExpectedShortfall
	£000	£000	£000	%	£000	£000
Corporate Services	1,484	1,401	83	5.6%	83	35
Children Schools and						
Families	572	572	0	0.0%	0	0
Community and Housing	1,534	1,413	121	7.9%	121	0
Environment and						
Regeneration	3,370	2,097	1,273	37.8%	1,273	130
Total	6,960	5,483	1,477	21.2%	1,477	165

Appendix 6 details the progress on savings for 2019/20 by department.

## Progress on savings 2018/19

Department	Target Savings 2018/19	2018/19 Shortfall	2019/20 Projected shortfall	2020/21 Projected shortfall
	£000	£000	£000	£000
Corporate Services	2,024	505	395	10
Children Schools and				
Families	489	0	0	0
Community and Housing	2,198	442	0	0
Environment and				
Regeneration	926	523	147	47
Total	5,637	1,470	542	57

Appendix 7 details the progress on unachieved savings from 2018/19 by department and the impact on the current year and next year.

## Progress on savings 2017/18

Department	Target Savings 2017/18	2017/18 Shortfall	2018/19 shortfall	2019/20 Projected shortfall
	£000	£000	£000	£000
Corporate Services	2,316	196	0	0
Children Schools and				
Families	2,191	7	0	0
Community and Housing	2,673	0	0	0
Environment and				
Regeneration	3,134	2,188	694	305
Total	10,314	2,391	694	305

Appendix 8 details the progress on unachieved savings from 2017/18 by department and the impact on the current year and next year.

#### 6. CONSULTATION UNDERTAKEN OR PROPOSED

6.1 All relevant bodies have been consulted.

#### 7. TIMETABLE

7.1 In accordance with current financial reporting timetables.

#### 8. FINANCIAL, RESOURCE AND PROPERTY IMPLICATIONS

8.1 All relevant implications have been addressed in the report.

#### 9. LEGAL AND STATUTORY IMPLICATIONS

9.1 All relevant implications have been addressed in the report.

#### 10. HUMAN RIGHTS, EQUALITIES AND COMMUNITY COHESION IMPLICATIONS

10.1 Not applicable

#### 11. CRIME AND DISORDER IMPLICATIONS

11.1 Not applicable

#### 12. RISK MANAGEMENT AND HEALTH AND SAFETY IMPLICATIONS

12.1 The emphasis placed on the delivery of revenue savings within the financial monitoring report will be enhanced during 2016/17; the risk of part non-delivery of savings is already contained on the key strategic risk register and will be kept under review.

# 13. APPENDICES – THE FOLLOWING DOCUMENTS ARE TO BE PUBLISHED WITH THIS REPORT AND FORM PART OF THE REPORT

Appendix 1- Detailed position table

Appendix 2 – Detailed Corporate Items table

Appendix 3 – Pay and Price Inflation

Appendix 4 – Treasury Management: Outlook
Appendix 5a - Current Capital Programme 2019/20

Appendix 5b - Detail of Virements

Appendix 5c - Summary of Capital Programme Funding

Appendix 6 – Progress on savings 2019/20 Appendix 7 – Progress on savings 2018/19 Appendix 8 - Progress on savings 2017/18

## 14. BACKGROUND PAPERS

14.1 Budgetary Control files held in the Corporate Services department.

#### 15. REPORT AUTHOR

Name: Roger Kershaw

Tel: 020 8545 3458

Email: roger.kershaw@merton.gov.uk

**Summary Position as at 31st October 2019** 

Summary Position as at 31 °CC	0.50: 20					Forecas	Forecas	
	Original Budget 2019/20 £000s	Current Budget 2019/20 £000s	Year to Date Budget (Oct) £000s	Year to Date Actual (Oct) £000s	Full Year Forecast (Oct) £000s	t Varianc e at year end (Oct) £000s	t Varianc e at year end (Sept) £000s	Outturn varianc e 2018/19
Department								
3A.Corporate Services	10,930	11,495	14,608	15,034	11,204	(291)	(342)	(2,511)
3B.Children, Schools and Families	60,819	61,361	29,054	21,197	62,573	1,212	1,581	2,271
3C.Community and Housing	00,010	01,001	20,00		02,070	.,	1,001	_,
Adult Social Care	58,657	58,650	32,368	35,471	58,459	(191)	(667)	(169)
Libraries & Adult Education	2,878	2,878	1,880	2,397	2,946	68	72	45
Housing General Fund	2,219	2,219	778	186	2,308	89	(15)	(73)
3D.Public Health	0	0	(1,671)	(2,626)	12	12	12	0
3E.Environment & Regeneration	15,832	15,968	2,352	(12,640)	15,300	(668)	(820)	(1,526)
Overheads	0	0	0	0	0	0	0	(33)
NET SERVICE EXPENDITURE	151,335	152,570	79,367	59,019	152,802	232	-178	(1,996)
3E.Corporate Items	101,000	102,010	10,001	00,010	102,002	202	170	(1,000)
Impact of Capital on revenue budget	10,481	10,481	3,684	3,898	10,332	(149)	(149)	403
Other Central items	(19,500)	(20,735)	(214)	3,691	(21,886)	(1,151)	(1,151)	(6,064)
Levies	949	949	433	433	949	(1,131)	(1,131)	(0,004)
TOTAL CORPORATE PROVISIONS	(8,070)	(9,305)	3,903	8,022	(10,605)	(1,300)	(1,300)	(5,661)
	(0,070)	(9,505)	3,903	0,022	(10,003)	(1,300)	(1,300)	(3,001)
TOTAL GENERAL FUND	143 264	143 265	83 270	67 041	142 197	(1.068)	(1 478)	(7 657)
TOTAL GENERAL FUND	143,264	143,265	83,270	67,041	142,197	(1,068)	(1,478)	(7,657)
-	143,264	143,265	83,270	67,041 -	142,197	(1,068)	(1,478)	(7,657)
- <u>Funding</u>	-	-	-	<b>67,041</b>	-	<b>(1,068)</b> -	<b>(1,478)</b>	-
- Funding - Business Rates	143,264 - (44,026)	143,265 - (44,026) 0	<b>83,270</b> - 0 0	-	142,197 - (44,026) 0	-		(7,657) - 0
- <u>Funding</u>	(44,026)	(44,026)	- 0 0	- 0 0	(44,026)	- 0	0	- 0
- Funding - Business Rates - RSG	(44,026) 0	- (44,026) 0	0 0 (2,398)	0 0 (2,398)	(44,026) 0 0	0 0	0	0
Funding - Business Rates - RSG - Section 31 Grant	(44,026) 0	(44,026) 0 0 (2,108)	0 0 (2,398) (1,581)	0 0 (2,398) (1,581)	(44,026) 0 0 (2,108)	0 0 0	0 0	0 0 0
- Funding - Business Rates - RSG - Section 31 Grant - New Homes Bonus	(44,026) 0 0 (2,108) (4,797)	(44,026) 0 0 (2,108) (4,797)	0 0 (2,398) (1,581) (2,398)	0 0 (2,398) (1,581) (2,398)	(44,026) 0 0 (2,108) (4,797)	0 0 0	0 0 0 0	0 0 0 0
- Funding - Business Rates - RSG - Section 31 Grant - New Homes Bonus - PFI Grant	(44,026) 0 0 (2,108) (4,797) (210)	(44,026) 0 0 (2,108) (4,797) (210)	0 0 (2,398) (1,581) (2,398) (210)	0 0 (2,398) (1,581) (2,398) (210)	(44,026) 0 0 (2,108) (4,797) (210)	- 0 0 0 0	0 0 0 0 0	- 0 0 0 0
- Funding - Business Rates - RSG - Section 31 Grant - New Homes Bonus - PFI Grant - Brexit Grant - Adult Social Care Grant	(44,026) 0 0 (2,108) (4,797) (210) (1,054)	(44,026) 0 0 (2,108) (4,797) (210) (1,054)	0 0 (2,398) (1,581) (2,398)	- 0 0 (2,398) (1,581) (2,398) (210) (3,582)	(44,026) 0 0 (2,108) (4,797) (210) (1,054)	- 0 0 0 0 0	0 0 0 0 0	- 0 0 0 0
Funding - Business Rates - RSG - Section 31 Grant - New Homes Bonus - PFI Grant - Brexit Grant - Adult Social Care Grant  Grants	(44,026) 0 0 (2,108) (4,797) (210) (1,054) (52,195)	(44,026) 0 0 (2,108) (4,797) (210) (1,054) (52,195)	0 0 (2,398) (1,581) (2,398) (210) (3,582)	0 0 (2,398) (1,581) (2,398) (210)	(44,026) 0 0 (2,108) (4,797) (210) (1,054) (52,195)	- 0 0 0 0	0 0 0 0 0	- 0 0 0 0
Funding - Business Rates - RSG - Section 31 Grant - New Homes Bonus - PFI Grant - Brexit Grant - Adult Social Care Grant  Grants  Collection Fund - Council Tax Surplus(-)/Deficit	(44,026) 0 0 (2,108) (4,797) (210) (1,054)	(44,026) 0 0 (2,108) (4,797) (210) (1,054)	0 0 (2,398) (1,581) (2,398) (210) (3,582)	- 0 0 (2,398) (1,581) (2,398) (210) (3,582)	(44,026) 0 0 (2,108) (4,797) (210) (1,054)	- 0 0 0 0 0	0 0 0 0 0	- 0 0 0 0
Funding - Business Rates - RSG - Section 31 Grant - New Homes Bonus - PFI Grant - Brexit Grant - Adult Social Care Grant  Grants	(44,026) 0 0 (2,108) (4,797) (210) (1,054) (52,195)	(44,026) 0 0 (2,108) (4,797) (210) (1,054) (52,195)	0 0 (2,398) (1,581) (2,398) (210) (3,582) (10,169	0 0 (2,398) (1,581) (2,398) (210) (3,582) (10,169)	(44,026) 0 0 (2,108) (4,797) (210) (1,054) (52,195)	- 0 0 0 0 0 0	0 0 0 0 0 0	- 0 0 0 0 0 0
Funding - Business Rates - RSG - Section 31 Grant - New Homes Bonus - PFI Grant - Brexit Grant - Adult Social Care Grant  Grants  Collection Fund - Council Tax Surplus(-)/Deficit Collection Fund - Business Rates Surplus(-	(44,026) 0 0 (2,108) (4,797) (210) (1,054) (52,195) (1,949)	(44,026) 0 0 (2,108) (4,797) (210) (1,054) (52,195) (1,949)	0 0 (2,398) (1,581) (2,398) (210) (3,582) (10,169	0 0 (2,398) (1,581) (2,398) (210) (3,582) (10,169)	(44,026) 0 0 (2,108) (4,797) (210) (1,054) (52,195) (1,949)	- 0 0 0 0 0 0	0 0 0 0 0 0	- 0 0 0 0 0 0
Funding - Business Rates - RSG - Section 31 Grant - New Homes Bonus - PFI Grant - Brexit Grant - Adult Social Care Grant  Grants  Collection Fund - Council Tax Surplus(-)/Deficit Collection Fund - Business Rates Surplus(-)/Deficit	(44,026) 0 0 (2,108) (4,797) (210) (1,054) (52,195) (1,949)	(44,026) 0 0 (2,108) (4,797) (210) (1,054) (52,195) (1,949)	0 0 (2,398) (1,581) (2,398) (210) (3,582) (10,169	0 0 (2,398) (1,581) (2,398) (210) (3,582) (10,169)	(44,026) 0 0 (2,108) (4,797) (210) (1,054) (52,195) (1,949)	- 0 0 0 0 0 0	0 0 0 0 0 0	- 0 0 0 0 0 0
Funding - Business Rates - RSG - Section 31 Grant - New Homes Bonus - PFI Grant - Brexit Grant - Adult Social Care Grant  Grants  Collection Fund - Council Tax Surplus(-)/Deficit Collection Fund - Business Rates Surplus(-)/Deficit Council Tax	(44,026) 0 (2,108) (4,797) (210) (1,054) (52,195) (1,949) 3,250	(44,026) 0 0 (2,108) (4,797) (210) (1,054) (52,195) (1,949) 3,250	0 0 (2,398) (1,581) (2,398) (210) (3,582) (10,169) 0	(2,398) (1,581) (2,398) (210) (3,582) (10,169)	(44,026) 0 0 (2,108) (4,797) (210) (1,054) (52,195) (1,949) 3,250	- 0 0 0 0 0 0	0 0 0 0 0 0	- 0 0 0 0 0 0
Funding - Business Rates - RSG - Section 31 Grant - New Homes Bonus - PFI Grant - Brexit Grant - Adult Social Care Grant  Grants  Collection Fund - Council Tax Surplus(-)/Deficit Collection Fund - Business Rates Surplus(-)/Deficit Council Tax - General	(44,026) 0 0 (2,108) (4,797) (210) (1,054) (52,195) (1,949) 3,250 (92,028)	(44,026) 0 0 (2,108) (4,797) (210) (1,054) (52,195) (1,949) 3,250 (92,028)	(2,398) (1,581) (2,398) (210) (3,582) (10,169) 0	(2,398) (1,581) (2,398) (210) (3,582) (10,169) 0	(44,026) 0 0 (2,108) (4,797) (210) (1,054) (52,195) (1,949) 3,250 (92,028)	- 0 0 0 0 0 0 0	0 0 0 0 0 0	- 0 0 0 0 0 0
Funding - Business Rates - RSG - Section 31 Grant - New Homes Bonus - PFI Grant - Brexit Grant - Adult Social Care Grant  Grants  Collection Fund - Council Tax Surplus(-)/Deficit Collection Fund - Business Rates Surplus(-)/Deficit Council Tax - General - WPCC	(44,026) 0 0 (2,108) (4,797) (210) (1,054) (52,195) (1,949) 3,250 (92,028) (343)	(44,026) 0 0 (2,108) (4,797) (210) (1,054) (52,195) (1,949) 3,250 (92,028) (343)	(2,398) (1,581) (2,398) (210) (3,582) (10,169 )	(2,398) (1,581) (2,398) (210) (3,582) (10,169) 0	(44,026) 0 0 (2,108) (4,797) (210) (1,054) (52,195) (1,949) 3,250 (92,028) (343)	- 0 0 0 0 0 0	0 0 0 0 0 0	- 0 0 0 0 0 0
Funding  - Business Rates  - RSG  - Section 31 Grant  - New Homes Bonus  - PFI Grant  - Brexit Grant  - Adult Social Care Grant   Grants  Collection Fund - Council Tax Surplus(-)/Deficit Collection Fund - Business Rates Surplus(-)/Deficit  Council Tax  - General  - WPCC  Council Tax and Collection Fund	(44,026) 0 0 (2,108) (4,797) (210) (1,054) (52,195) (1,949) 3,250 (92,028) (343) (91,070)	(44,026) 0 0 (2,108) (4,797) (210) (1,054) (52,195) (1,949) 3,250 (92,028) (343) (91,070)	(2,398) (1,581) (2,398) (210) (3,582) (10,169 ) 0	- 0 0 (2,398) (1,581) (2,398) (210) (3,582) (10,169) 0 0	(44,026) 0 0 (2,108) (4,797) (210) (1,054) (52,195) (1,949) 3,250 (92,028) (343) (91,070)	- 0 0 0 0 0 0 0	0 0 0 0 0 0 0	- 0 0 0 0 0 0
Funding  - Business Rates  - RSG  - Section 31 Grant  - New Homes Bonus  - PFI Grant  - Brexit Grant  - Adult Social Care Grant   Grants  Collection Fund - Council Tax Surplus(-)/Deficit Collection Fund - Business Rates Surplus(-)/Deficit  Council Tax  - General  - WPCC  Council Tax and Collection Fund	(44,026) 0 0 (2,108) (4,797) (210) (1,054) (52,195) (1,949) 3,250 (92,028) (343) (91,070)	(44,026) 0 0 (2,108) (4,797) (210) (1,054) (52,195) (1,949) 3,250 (92,028) (343) (91,070)	(2,398) (1,581) (2,398) (210) (3,582) (10,169 ) 0	(2,398) (1,581) (2,398) (210) (3,582) (10,169) 0	(44,026) 0 0 (2,108) (4,797) (210) (1,054) (52,195) (1,949) 3,250 (92,028) (343) (91,070)	- 0 0 0 0 0 0 0 0 0	0 0 0 0 0 0	- 0 0 0 0 0 0

Appendix 2

								Appe	naix 2
				Year	Year		Forecast	Forecast	
				to	to	Full	Variance	Variance	
		Original	Current	Date	Date	Year	at year	at year	Outturn
3E.Corporate	Council	Budget	Budget	Budget	Actual	Forecast	end	end	Variance
Items	2019/20	2019/20	2019/20	(Oct.)	(Oct.)	(Oct.)	(Oct.)	(Sep.)	2018/19
	£000s	£000s	£000s	£000s	£000s	£000s	£000s	£000s	£000s
Cost of Borrowing	10,481	10,481	10,481	3,684	3,898	10,332	(149)	(149)	403
Impact of Capital on	10,461	10,401	10,401	3,004	3,090	10,332	(149)	(149)	403
revenue budget	10,481	10,481	10,481	3,684	3,898	10,332	(149)	(149)	403
Tevende budget	10,701	10,701	10,401	3,004	3,030	10,332	(143)	(143)	703
Investment Income	(664)	(664)	(664)	(387)	(525)	(1,143)	(479)	(479)	(364)
mvestment meome	(004)	(004)	(004)	(301)	(323)	(1,143)	(413)	(479)	(304)
Pension Fund	2 420	2 420	2 270	2 552	2 552	2 470	(400)	(400)	(254)
	3,429	3,429	3,279	3,552	3,552	3,179	(100)	(100)	(254)
Corporate Provision for Pay Award	877	877	(0)		0	(0)	0	0	(744)
Provision for excess	450	450	( <mark>0)</mark> 200		0	200	0	0	(378)
inflation	430	430	200			200	U		(370)
Pay and Price Inflation	1,327	1,327	200	0	0	200	0	0	(1,122)
Contingency	1,500	1,500	750		0	750	0	0	(1,398)
Single Status/Equal Pay	1,300	1,300	750 50		0	750 50	0	0	(1,396)
Bad Debt Provision	500						_		` ,
Loss of income arising	500	500	500		0	500	0	0	(33)
from P3/P4	200	200	100		0	0	(100)	(100)	(200)
Loss of HB Admin grant	83	83	34				` '	` '	` '
Apprenticeship Levy				4.40	0	0	(34)	(34)	(83)
	450	450	250	146	234	250	0	0	(217)
Revenuisation and miscellaneous	2,070	2.070	1,875		257	1 600	(102)	(102)	(4.251)
Contingencies and	2,070	2,070	1,075		257	1,682	(193)	(193)	(1,351)
provisions	4,904	4,904	3,560	146	491	3,232	(327)	(327)	(3,366)
Other income	0	0	0,000	0	(245)	(245)	(245)	(245)	(953)
CHAS IP/Dividend		· ·	Ů		, ,	, ,	` ,	, ,	, ,
Income items	(1,407)	(1,407)	(1,503)	(821)	(830)	(1,503)	0	0	(3)
	(1,407)	(1,407)	(1,503)	(821)	(1,075)	(1,749)	(245)	(245)	(956)
Appropriations: CS Reserves	(711)	(711)	(1,077)	(1,077)	(421)	(1,077)	0	0	0
Appropriations: E&R	(711)	(7 1 1)	(1,077)	(1,077)	(421)	(1,077)	U	U	U
Reserves	(146)	(146)	(347)	(347)	0	(347)	0	0	0
Appropriations: CSF	(1.10)	(1.0)	(011)	(0)		(0)	· ·	ŭ	Ü
Reserves	9	9	(586)	(586)	(976)	(586)	0	0	0
Appropriations: C&H			, ,	` /	` ′	` '			
Reserves	(104)	(104)	(104)	(104)	0	(104)	0	0	0
Appropriations:Public	, ,	, ,	, ,	, ,					
Health Reserves	(1,200)	(1,200)	(1,200)	(1,200)	0	(1,200)	0	0	0
Appropriations:Corporate	,	,							
Reserves	(2,034)	(2,034)	611	611	2,645	611	0	0	(6)
Appropriations/Transfers	(4,186)	(4,186)	(2,704)	(2,704)	1,248	(2,704)	0	0	(6)
D									
Depreciation and	(22.002)	(22,002)	(22.002)			(22.002)		0	
Impairment	(22,903)	(22,903)	(22,903)	0	0	(22,903)	0	0	4
Central Items	(0.040)	(0.040)	(10,254)	3,470	7,589	(11,554)	(1,300)	(4.200)	(E 664)
Contrai Reillo	(9,019)	(9,019)	(10,254)	3,470	7,569	(11,554)	(1,300)	(1,300)	(5,661)
Levies	949	949	949	433	433	949	0	0	0
, , , , ,	J73	JTJ	JTJ	700	700	373	U		
TOTAL CORPORATE									
PROVISIONS	(8,070)	(8,070)	(9,305)	3,903	8,022	(10,605)	(1,300)	(1,300)	(5,661)
	\	, , , , , ,	,,,,,,,,,,,,,,,,,,,,,,,,,,,,,,,,,,,,,,,	,	,	, , , , , , ,	, , , , , ,	, , , , , , ,	.,,

#### Pay and Price Inflation as at October 2019

In 2019/20, the budget includes 2.8% for increases in pay and 1.5% for increases in general prices, with an additional amount, currently £0.450m, which is held to assist services that may experience price increases greatly in excess of the inflation allowance provided when setting the budget. With CPI inflation currently at 1.5% and RPI at 2.1% this budget will only be released when it is certain that it will not be required.

#### Pay:

The local government pay award for 2019/20 was agreed in April 2018 covering 2018/19 and 2019/20. For the lowest paid (those on spinal points 6-19) this agreed a pay rise of between 2.9% and 9.2%. Those on spinal points 20-52 received 2%.

#### Prices:

The Consumer Prices Index (CPI) 12-month rate was 1.5% in October 2019, down from 1.7% in September 2019. The Consumer Prices Index including owner occupiers' housing costs (CPIH) 12-month inflation rate was 1.5% in October 2019, down from 1.7% in September 2019. The largest downward contributions to change in the inflation rate, between September and October 2019, came from electricity, gas and other fuels as a result of changes to the energy price cap. There were further downward contributions from furniture, household equipment and maintenance; and recreation and culture, which were partially offset by upward movements in in clothing and footwear prices. The RPI rate for October 2019 was 2.1%, which is down from the figure of 2.4% in September 2019.

#### Outlook for inflation:

The Bank of England's Monetary Policy Committee (MPC) sets monetary policy to meet the 2% inflation target and in a way that helps to sustain growth and employment. At its meeting ending on 6 November 2019, the MPC voted by a majority of 7-2 to maintain Bank Rate at 0.75%. The Committee voted unanimously to maintain the stock of sterling non-financial investment-grade corporate bond purchases, financed by the issuance of central bank reserves, at £10 billion. The Committee also voted unanimously to maintain the stock of UK government bond purchases, financed by the issuance of central bank reserves, at £435 billion.

In the minutes to its November meeting, the MPC note that "looking through Brexit-related volatility, underlying UK GDP growth has slowed materially this year and a small margin of excess supply has opened up. That slowdown reflects weaker global growth, driven by trade protectionism, and the domestic impact of Brexit-related uncertainties. In October, the UK and EU agreed a Withdrawal Agreement and Political Declaration as well as a flexible extension of Article 50. As a consequence, the perceived likelihood of a no-deal Brexit has fallen markedly and the sterling exchange rate has appreciated. These agreements are expected to remove some of the uncertainty facing businesses and households, and the MPC projects that UK GDP growth will pick up during 2020. This will be further supported by easier UK fiscal policy and a modest recovery in global growth."

The MPC state that "inflationary pressures are projected to lessen in the near term. CPI inflation is expected to decline to around 1¼% by the spring, owing to the temporary effect of falls in regulated energy and water prices. While unit labour costs have been growing at rates above those consistent with meeting the inflation target and core services CPI inflation has begun to increase somewhat, employment growth has slowed and pay growth is likely to fall back in the near term. In the second half of the MPC's forecast period, however, as a significant margin of excess demand emerges, domestic inflationary pressures are expected to build. Conditioned on current market yields, CPI inflation is projected to rise to slightly above 2% towards the end of the forecast period."

The next Bank Rate minutes will be published on 19 December 2019.

## The Quarterly "Inflation Report now "The Monetary Policy Report"

Starting on 7 November, the Bank of England Inflation Report is to become the Monetary Policy Report. The Report is also to undergo some changes to its structure

These changes are part of the Bank's ongoing efforts to improve its communications and ensure that those outside the institution have the information they need in order to understand our policy decisions and to hold the Bank to account.

Economic projections in the Monetary Policy Report for November 2019 are caveated by assumptions related to the eventual outcome of Brexit. The MPC say that "Inflation has been close to 2% in recent months, averaging 1.8% during 2019 Q3. Over the past year or so, inflation has fallen, accounted for by weaker goods price inflation, which in turn has been driven partly by the fading impact from sterling's past depreciation. In contrast, core services price inflation has increased. That is consistent with a rise in domestic price pressures, and is likely to reflect the gradual pass-through of the strong pickup in pay growth over the past few years.

CPI inflation CPI inflation is projected to decline notably in the near term reflecting the impact of lower regulated energy and utilities prices... Over the coming quarters, inflation will be affected by developments in a number of regulated prices. The price cap affecting household gas and electricity bills has fallen, which will reduce the contribution of energy prices to inflation, as will the fall in sterling oil prices over the past year. In addition, water bills are projected to fall in April 2020 in line with the draft determination of the regulator, Ofwat. CPI inflation is expected to fall to an average of 1.2% in 2020 Q2 as a result. ...but further out inflation rises, supported by building excess demand. Inflation picks up as those temporary effects begin to fade towards the end of 2020. It is supported by rising excess demand, which leads to stronger domestic inflationary pressures. Wage growth is projected to be around 3¾% over the second half of the forecast period, supported by low unemployment. Taken together with weak productivity growth, that means unit labour cost growth is robust. CPI inflation is projected to rise to 2.0% in the second year of the MPC's forecast, and 2.2% in the third year."

The latest inflation and unemployment forecasts for the UK economy, based on a summary of independent forecasts are set out in the following table:-

Source: HM Treasury - Forecasts for the UK Economy (October 2019)									
2019 (Quarter 4)	Lowest %	Highest %	Average %						
CPI	1.5	2.3	1.9						
RPI	2.2	3.2	2.6						
LFS Unemployment Rate	3.8	4.3	4.0						
2020 (Quarter 4)	Lowest %	Highest %	Average %						
CPI	1.7	3.3	2.1						
RPI	2.0	4.2	2.9						
LFS Unemployment Rate	3.8	5.7	4.2						

Clearly where the level of inflation during the year exceeds the amount provided for in the budget, this will put pressure on services to stay within budget and will require effective monitoring and control.

Independent medium-term projections for the calendar years 2019 to 2023 are summarised in the following table:-

Source: HM Treasury - Forecasts for the UK Economy (August 2019)										
	2019 2020 2021 2022 202									
	%	%	%	%	%					
CPI	1.9	2.0	2.0	2.1	2.1					
RPI	2.7	2.8	3.0	3.2	3.2					
LFS Unemployment Rate	3.9	4.1	4.3	4.3	4.3					

Due to the general election on 12 December there will be no publication of Forecasts for the UK Economy in November. The next publication will be on the 18th December covering both short and medium term forecasts.

## **Treasury Management: Outlook**

At its meeting ending on 6 November 2019, the MPC voted by a majority of 7-2 to maintain Bank Rate at 0.75%. The Committee voted unanimously to maintain the stock of sterling non-financial investment-grade corporate bond purchases, financed by the issuance of central bank reserves, at £10 billion. The Committee also voted unanimously to maintain the stock of UK government bond purchases, financed by the issuance of central bank reserves, at £435 billion.

In the minutes to the November 2019 meeting the MPC state that "for the majority of members of the Committee, the existing stance of monetary policy was appropriate at this meeting. Although the global outlook had deteriorated further, recent UK economic data had not, on the whole. surprised to the downside. The MPC's central projection assumed that UK GDP growth recovered during 2020, as uncertainties facing businesses and households reduced in response to recent Brexit developments. There were, so far, few data points available that allowed the economic impact of these developments to be assessed. There were some signs that the labour market was starting to loosen, but it remained tight and standard measures of domestically generated inflationary pressures had tended to firm. Unit labour costs had been growing at rates above those consistent with meeting the inflation target in the medium term, and core services CPI inflation, excluding rents, had risen to rates consistent with meeting the target. Although the global equilibrium interest rate might have fallen somewhat, the recent reduction in domestic Brexit uncertainties and the easier stance of fiscal policy could push up on UK equilibrium interest rates. Two members preferred a 25 basis point cut in Bank Rate at this meeting. The UK economy already had a modest but rising amount of spare capacity, and core inflation was subdued. The headline unemployment rate was likely to be a lagging indicator of labour market tightness; other indicators, including vacancies and short-term unemployment, suggested that the labour market was turning. There were downside risks to the MPC's projections from a weaker world outlook and from more persistent Brexit uncertainties affecting corporate and household spending. As a result, these members judged that some extra stimulus was needed now to ensure a sustained return of inflation to the target.

The next Bank Rate minutes will be published on 19 December 2019.

#### The Quarterly "Inflation Report now "The Monetary Policy Report"

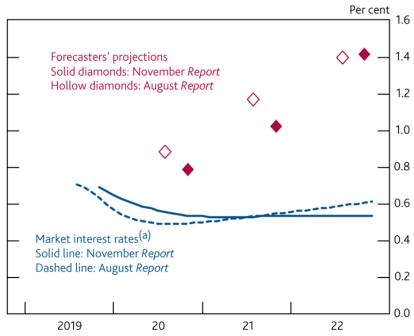
Starting on 7 November, the Bank of England Inflation Report is to become the Monetary Policy Report. The Report is also to undergo some changes to its structure These changes are part of the Bank's ongoing efforts to improve its communications and ensure that those outside the institution have the information they need in order to understand our policy decisions and to hold the Bank to account.

The outlook for interest rates looking forward will be heavily dependent on the Brexit outcome. The MPC say that "reflecting government policy, the MPC's projections are now conditioned on the assumption that the UK moves to a deep free trade agreement with the EU. They are also conditioned on the current market path for interest rates, which projects that Bank Rate will be below its current level over the forecast period. Under those assumptions, UK demand is projected to recover and to grow faster than the subdued pace of supply growth. This recovery reflects the assumed reduction in the uncertainty facing businesses and households, more supportive fiscal policy and a gradual pickup in global growth.

External forecasters' central projections for Bank Rate in one and two years' time were lower, on average, than three months ago, while they were broadly similar at the three-year horizon (See Chart). The average central projection for Bank Rate remained well above the market-implied path upon which the MPC's November Report forecast assumptions are conditioned.

	2019	2020	2021	2022 Qtr.4
	Qtr.4	Qtr.4	Qtr.4	
MPC's Market implied Bank Rate	0.7	0.5	0.5	0.5
(November 2019)				
External forecasters projections		0.8	1.0	1.4
(November 2019)				

Market interest rates and averages of forecasters' central projections of Bank Rate



Sources: Bloomberg Finance L.P. and projections of outside forecasters as of 25 October 2019 and 19 July 2019.

(a) Estimated using instantaneous forward overnight index swap rates in the 15 working days to 30 October 2018 and 24 July 2019 respectively.

Source: Monetary Policy Report November 2019 (Bank of England – MPC)

In order to maintain price stability, the Government has set the Bank's Monetary Policy Committee (MPC) a target for the annual inflation rate of the Consumer Prices Index of 2%. Subject to that, the MPC is also required to support the Government's economic policy, including its objectives for growth and employment.

The MPC's projections are underpinned by four key judgements:

#### Key Judgement 1:

Global GDP growth is projected to remain slow in the first part of the forecast period, partly reflecting the impact of trade protectionism, before rising gradually towards potential rates.

## Key Judgement 2:

Supply growth is subdued.

## Key Judgement 3:

Uncertainty is reduced by the Withdrawal Agreement — providing some support to UK demand growth.

#### Key Judgement 4:

CPI inflation declines further below 2% in the near term given lower utilities prices, before rising slightly above the target by the end of the forecast owing to building domestic price pressures.

Narrative	Actuals	Budgeted Spend to Date	Variance to Date	Final Budget	Final Forecast 2019/20	Full Year Variance
Capital	10,985,851	12,320,158	(1,334,306)	33,846,390	33,516,246	(330,144)
Corporate Services	1,658,728	2,211,180	(552,452)	9,418,690	9,244,186	(174,504)
Customer, Policy and Improvmen	132,139	24,550	107,589	472,660	298,156	(174,504)
Customer Contact Programme	132,139	24,550	107,589	472,660	298,156	(174,504)
Customer Contact Programme	2,080		2,080	301,800	128,000	(173,800)
Customer Contact - Echo Integr	130,059	24,550	105,509	170,860	170,156	(704)
Facilities Management Total	502,900	695,750	(192,850)	1,480,420	1,480,420	0
Works to other buildings	217,382	391,920	(174,538)	669,210	669,210	0
Civic Centre	268,530	198,830	69,700	544,770	544,770	0
Invest to Save schemes	16,988	105,000	(88,012)	266,440	266,440	0
Infrastructure & Transactions	1,004,715	1,480,880	(476,165)	3,516,180	3,516,180	0
Business Systems	63,168	143,800	(80,632)	536,860	536,860	0
Social Care IT System	96,903	185,000	(88,097)	425,240	425,240	0
Planned Replacement Programme	844,644	1,152,080	(307,436)	2,554,080	2,554,080	0
Resources	18,974	10,000	8,974	24,970	24,970	0
Financial System	18,974	10,000	8,974	24,970	24,970	0
Corporate Items	0	0	0	3,924,460	3,924,460	0
Westminster Ccl Coroners Court	0	0	0	460,000	460,000	0
Housing Company	0	0	0	3,464,460	3,464,460	0
<b>Community and Housing</b>	501,952	428,700	73,252	1,096,240	1,096,240	0
Adult Social Care	3,349	0	3,349	43,750	43,750	0
Telehealth	3,349	0	3,349	43,750	43,750	0
Housing	458,190	350,000	108,190	927,160	927,160	0
Disabled Facilities Grant	458,190	350,000	108,190	927,160	927,160	0
Libraries	40,413	78,700	(38,288)	125,330	125,330	0
Library Enhancement Works	754	48,700	(47,946)	48,700	48,700	0
Libraries IT	39,659	30,000	9,659	76,630	76,630	0

Narrative	Actuals	Budgeted Spend to Date	Variance to Date	Final Budget	Final Forecast 2019/20	Full Year Variance
Children Schools & Families	5,582,849	4,190,203	1,392,647	9,242,400	9,106,765	(135,635)
Primary Schools	776,023	1,240,143	(464,120)	1,751,820	1,664,579	(87,241)
Hollymount	0	12,180	(12,180)	16,240	16,912	672
West Wimbledon	36,917	52,778	(15,861)	90,370	90,840	470
Hatfeild	35,884	65,363	(29,478)	105,710	100,170	(5,540)
Hillcross	141,711	174,555	(32,844)	232,740	227,796	(4,944)
Joseph Hood	20,000	31,350	(11,350)	41,800	34,122	(7,678)
Dundonald	(3,871)	31,150	(35,021)	31,150	31,150	0
Garfield	82,546	73,835	8,711	126,780	126,662	(118)
Merton Abbey	21,479	17,843	3,636	23,790	23,755	(35)
Pelham	66,075	76,418	(10,343)	85,890	76,894	(8,996)
Poplar	18,896	20,303	(1,406)	27,070	28,361	1,291
Wimbledon Chase	54,251	114,835	(60,584)	133,780	136,707	2,927
Wimbledon Park	0	1,800	(1,800)	1,800	0	(1,800)
Abbotsbury	32,067	53,655	(21,588)	184,540	184,432	(108)
Morden	(2,219)	3,970	(6,189)	3,970	0	(3,970)
Bond	52,246	91,450	(39,204)	120,600	121,211	611
Cranmer	3,680	32,073	(28,393)	56,430	34,142	(22,288)
Gorringe Park	10,970	7,500	3,470	100,970	90,970	(10,000)
Liberty	34,003	61,370	(27,367)	92,300	84,680	(7,620)
Links	64,651	60,110	4,541	74,480	68,986	(5,494)
Singlegate	0	11,000	(11,000)	11,000	11,000	0
St Marks	278	0	278	0	0	0
Lonesome	20,000	16,300	3,700	76,300	72,000	(4,300)
Sherwood	42,367	40,598	1,769	51,130	50,585	(545)
Stanford	(1,768)	0	(1,768)	0	0	0
William Morris	15,396	76,200	(60,804)	18,600	17,744	(856)
Unallocated Primary School Proj	0	68,380	(68,380)	7,540	0	(7,540)

Please note negative actual spend figures relate to retention and accrued invoices that are still to be paid

Narrative	Actuals	Budgeted Spend to Date	Variance to Date	Final Budget	Final Forecast 2019/20	Full Year Variance
Secondary School	1,484,547	419,918	1,064,629	1,811,190	1,782,636	(28,554)
Harris Academy Morden	0	38,560	(38,560)	0	0	0
Harris Academy Merton	1,550	4,570	(3,020)	4,570	4,570	0
Raynes Park	20,862	51,983	(31,121)	67,680	46,050	(21,630)
Ricards Lodge	20,648	31,440	(10,792)	36,690	35,306	(1,384)
Rutlish	182,002	196,165	(14,163)	251,540	246,000	(5,540)
Harris Academy Wimbledon	1,259,485	97,200	1,162,285	1,450,710	1,450,710	0
SEN	3,120,669	2,297,703	822,966	5,327,400	5,308,000	(19,400)
Perseid	(32,203)	51,210	(83,413)	83,490	78,040	(5,450)
Schools Capital maintenance	1,998		1,998	32,280	26,830	(5,450)
Perseid School Expansion	(34,201)	51,210	(85,411)	51,210	51,210	0
Cricket Green	2,573,768	2,117,743	456,026	4,145,910	4,131,960	(13,950)
Project General	51,909		51,909			0
Schools Capital maintenance	10,000	61,313	(51,313)	88,750	74,800	(13,950)
Cricket Green School Expansion	2,511,859	2,056,430	455,429	4,057,160	4,057,160	0
Melrose	7,000	5,250	1,750	107,000	107,000	0
Unallocated SEN	534,620	0	534,620	820,000	820,000	0
Melbury College - Smart Centre	37,484	123,500	(86,016)	171,000	171,000	0
CSF Schemes	201,612	232,440	(30,828)	351,990	351,550	(440)
CSF IT Schemes	(1,353)	440	(1,793)	440	0	(440)
Devolved Formula Capital	202,965	232,000	(29,035)	351,550	351,550	0

Please note negative actual spend figures relate to retention and accrued invoices that are still to be paid

Narrative	Actuals	Budgeted Spend to Date	Variance to Date	Final Budget	Final Forecast 2019/20	Full Year Variance
<b>Environment and Regeneration</b>	3,242,322	5,490,075	(2,247,753)	14,089,060	14,069,055	(20,005)
<b>Public Protection and Developm</b>	44,214	60,340	(16,126)	66,800	66,800	0
CCTV Investment	0	10,340	(10,340)	10,340	10,340	0
Public Protection and Developm	44,214	50,000	(5,786)	56,460	56,460	0
Street Scene & Waste	45,193	52,660	(7,467)	1,146,340	1,126,340	(20,000)
Alley Gating Scheme	7,508	15,000	(7,492)	30,000	10,000	(20,000)
Waste SLWP	0	0	0	778,680	778,680	0
<b>Sustainable Communities</b>	3,152,915	5,377,075	(2,224,161)	12,875,920	12,875,915	(5)
Street Trees	0	0	0	60,000	60,000	0
Raynes Park Area Roads	0	0	0	26,110	26,110	0
Highways & Footways	1,685,400	2,248,070	(562,670)	4,855,650	4,855,650	0
Cycle Route Improvements	582,990	747,100	(164,110)	994,600	994,600	0
Mitcham Transport Improvements	206,013	336,590	(130,577)	986,590	986,590	0
Mitcham Area Regeneration	14,466	678,770	(664,304)	1,369,290	1,369,290	0
Wimbledon Area Regeneration	127,698	150,000	(22,302)	417,500	417,500	0
Borough Regeneration	145,826	0	145,826	593,150	593,145	(5)
Morden Leisure Centre	(46,720)	491,400	(538,120)	596,820	596,820	0
Sports Facilities	357,642	295,000	62,642	1,888,160	1,888,160	0
Parks	79,599	430,145	(350,546)	1,088,050	1,088,050	0

Please note negative actual spend figures relate to retention and accrued invoices that are still to be paid

Virement, Re-profiling and New Funding - October 2019

Appendix 5b

thement, he proming and he										Appendix 30
		2019/20 Budget	Virements	Funding Adjustments	Reprofiling	Revised 2019/20 Budget	2020/21 Budget	Movement	Revised 2020/21 Budget	Narrative
-	-	£	£		£	£	£		£	
Corporate Service										
Customer Contact	(1)	622,660			(150,000)	0	1,200,000	150,000	1,350,000	Re-profiled in accordance with projected spend
Business Systems- Capita Housing	(1)	100,000			(100,000)	0		100,000	100,000	Re-profiled in accordance with projected spend
Community and Housing										
Library Enhancement Works- West Barnes Library Re-fit	(1)	200,000			(200,000)	0	0	200,000	200,000	Re-profiled in accordance with projected spend
Disabled Facilities Grants	(1)	827,160		100,000		927,160	280,000	647,100	927,100	Additional budget funded by grant
Children, Schools and Families	_					0			0	
Unallocated Primary School Project		164,540	(157,000)			7,540	0	0	0	Proposed virement to fund projected costs
West Wimbledon capital maintenance		70,370	20,000			90,370		0	0	Proposed virement to fund projected costs
Hatfeild capital maintenance		87,150	18,560			105,710		0	0	Proposed virement to fund projected costs
Garfield capital maintenance		92,780	34,000			126,780			0	Proposed virement to fund projected costs
Abbotsbury capital maintenance		59,540	113,000			172,540			0	Proposed virement to fund projected costs
Gorringe Park capital maintenance		35,000	55,000			90,000			0	Proposed virement to fund projected costs
Haslemere capital maintenance		70,840	(34,000)			36,840			0	Proposed virement to fund projected costs
Liberty capital maintenance		62,300	15,000			77,300			0	Proposed virement to fund projected costs
Lonesome capital maintenance		1,300	55,000			56,300			0	Proposed virement to fund projected costs
Sherwood capital maintenance		66,130	(15,000)			51,130			0	Proposed virement to fund projected costs
William Morris capital maintenance		86,600	(73,000)	(10,000)		3,600			0	Proposed virement to fund projected costs
Harris Academy Morden		38,560	(38,560)			0			0	Proposed virement to fund projected costs
Rutlish capital maintenance		232,970		18,570		251,540			0	Proposed virement to fund projected costs
Perseid capital maintenance		2,280			30,000	32,280	37,720	(30,000)	7,720	Proposed virement to fund projected costs
Cricket Green capital maintenance		81,750	7,000			88,750			0	Proposed virement to fund projected costs
Environment and Regeneration										
Morden Area Regeneration- Transportation Enhancements	(1)	500,000			(500,000)	0	2,000,000		2,000,000	Re-profiled in accordance with projected spend
Highways & Footways - Safer Walking Routes		55,000		(2,000)		53,000			0	Funded by TfL adjustment to funding levels
Highways & Footways - School part time closure		160,420		(2,380)		158,040			0	Funded by TfL adjustment to funding levels
Total		3,617,350	0	104,190	(920,000)	2,328,880	3,517,720	1,067,100	4,584,820	

<sup>1)</sup> Requires Cabinet Approval

## **Virement, Re-profiling and New Funding -October 2019**

Appendix 5b

		2021/22 Budget	Reprofiling	Revised 2021/22 Budget	2022/23 Budget	Reprofiling	Revised 2022/23 Budget	Narrative
-	-	£	£	£	£	£	£	
Environment and Regeneration								
Morden Area Regeneration-Transportation Enhancements		2,500,000		2,500,000	0	500,000	500,000	Re-profiled in accordance with projected spend
Total		2,500,000	0	2,500,000	0	500,000	500,000	

<sup>2)</sup> Requires Council Approval

## **Capital Programme Funding Summary 2019/20**

	Funded from Merton's Resources	Funded by Grant & Capital Contributions	Total
	£000s	£000s	£000s
Proposed Capital Programme - Sept Monitoring	24,466	10,197	34,662
Corporate Services			
Business Systems- Capita Housing	(100)	0	(100)
Customer Contact	(150)	0	(150)
Community and Housing			
Library Enhancement Works- West Barnes Library Re-fit	(200)	0	(200)
Disabled Facilies Grants	0	100	100
Children, Schools and Families			
William Morris capital maintenance	0	(10)	(10)
Rutlish capital maintenance	0	19	19
Perseid capital maintenance	30	0	30
Environment and Regeneration			
Morden Area Regeneration- Transportation Enhancements	(500)	0	(500)
Highways & Footways - Safer Walking Routes	0	(2)	(2)
Highways & Footways - School part time closure	0	(2)	(2)
Proposed Capital Programme - Oct Monitoring	23,546	10,301	33,846

## **Capital Programme Funding Summary 2020/21**

	Funded from Merton's Resources	Funded by Grant & Capital Contributions	Total
	£000s	£000s	£000s
Proposed Sept. Monitoring	37,432	4,209	41,641
Corporate Services			
Business Systems- Capita Housing	100	0	100
Customer Contact	150	0	150
Community and Housing Library Enhancement Works- West Barnes Library Re-			
fit	200	0	200
Disabled Facilies Grants	0	647	647
Children, Schools and Families			
Perseid - Capital Maintenance	8	(38)	(30)
Proposed Oct. Monitoring	37,890	4,819	42,708

## **Capital Programme Funding Summary 2022/23**

	Funded from Merton's Resources	Funded by Grant & Capital Contributions	Total
	£000s	£000s	£000s
Approve Capital Programme	21,078	2,180	23,258
Environment and Regeneration  Morden Area Regeneration- Transportation Enhancements	500	0	500
Proposed Oct Monitoring	21,578	2,180	23,758

Department	Target Savings 2019/20	Projected Savings 2019/20	Period 7 Forecast Shortfall	Period Forecast Shortfall (P6)	Period 6 Forecast Shortfall	2020/21 Expected Shortfall
	£000	£000	£000	%	£000	£000
Corporate Services	1,484	1,401	83	5.6%	83	35
Children Schools and Families	572	572	0	0.0%	0	0
Community and Housing	1,534	1,413	121	7.9%	121	0
Environment and Regeneration	3,370	2,097	1,273	37.8%	1,273	130
Total	6,960	5,483	1,477	21.2%	1,477	165

Ref	Description of Saving	2019/20 Savings Required £000	2019/20 Savings Expected £000	Shortfall	19/20 RAG	2020/21 Savings Expected £000	2020/21 Expected Shortfall £000	20/21 RAG	Responsible Officer	Comments	R /A Included Forecast Ove underspend? Y/N
	Customers, Policy & Improvement										
CS2016 -05	Increase income through translations	15	15	0	G	15	0	G	Sean Cunniffe		
CS2016 -07	Cash Collection Reduction	30	30	0	G	30	0	G	Sean Cunniffe		
2018-19 CS09	Reduction/rationalisation in running costs budgets across multiple budgets	35	35	0	G	35	0	G	Sean Cunniffe		
CS2016 -06	Merton Link - efficiency savings								Sean Cunniffe	Saving has been re-profiled to 20/21 as the efficiencies expected from the customer contact programme have not yet been realised. To offset this, a £30k saving on the Registrars service (2019-20 CS05) planned for 20/21 has been brought forward to 2019/20 (see below).	
2019-20 CS05	Registrars Reduction in staff	30	15	15	А	30	0	G	Sean Cunniffe	Saving brought forward from 20/21 to 19/20 to offset CS2016-06 reprofiled from 19/20 to 20/21. Staff reduction expected mid-year, with the shortfall being met from elsewhere in the division.	Y
	Infrastructure & Technology										
CS2016-08	Potential income derived from letting two floors of vacant office space within the Civic Centre to external/partner organisations.	190	190	0	G	190	0	G	Edwin O'Donnell		
2018-19 CS01	Revenue saving associated with current MFD contract	150	150	0	G	150	0	G	Richard Warren		
2018-19 CS02	Reduction in the level of building repairs and maintenance undertaken on the corporate buildings	100	100	0	G	100	0	G	Edwin O'Donnell		
2018-19 CS04	Delete or full cost recovery of one post within FM	36	18	18	A	31	5	А	Edwin O'Donnell	Energy team restructure mid-year is in the process of being implemented. Only a part-year impact in 19/20.	Y
2018-19 CS14	M3 support to Richmond/Wandsworth	20	0	20	R	20	0	Α	Clive Cooke	This is dependent on agreement with RSP, may be at risk if they don't migrate to M3 system.	Υ
	Corporate Governance										
CSREP 2019-20 (1)	Increase in income from Legal Services relating to S106, property and court fees	50	50	0	G	50	0	G	Fiona Thomsen		
CSREP 2019-20 (6)	Legal services - reduce employment and HR support by 50%	30	30	0	G	30	0	G	Fiona Thomsen		
	Resources										
CS2016-02	Restructure of HB section to roll out universal credit	66	66	0	G	66	0	G	David Keppler		
2018-19 CS05	Reduction in permanent staffing	30	0	30	R	0	30	R	Roger Kershaw	Saving will require replacement. For 19/20 the saving will be met by underspends elsewhere within the division.	Y
2018-19 CS10	Reduction in staffing	60	60	0	G	60	0	G	David Keppler		
2018-19 CS08	Increase in income from Enforcement Service	100	100	0	G	100	0	G	David Keppler		
2019-20 CS01	Amend discretionary rate relief policy	75	75	0	G	75	0	G	David Keppler		
CSREP 2019-20 (2)	Reduction in internal insurance fund contribution	250	250	0	G	250	0	G	Nemashe Sivayogan		
CSREP 2019-20 (3)	Increase in income from Enforcement service	50	50	0	G	50	0	G	David Keppler		
	Corporate										
2019-20 CS12	Increase in Empty Homes Premium for long term empty properties	97	97	0	G	97	0	G	David Keppler		

Ref	ORATE SERVICES - PROGRESS ON SAVINGS 19-20  Description of Saving	2019/20 Savings Required £000	2019/20 Savings Expected £000	Shortfall	19/20 RAG	2020/21 Savings Expected £000	2020/21 Expected Shortfall £000	20/21 RAG	Responsible Officer	Comments	R /A Included in Forecast Over/ underspend? Y/N
CSREP 2019-20 (4)	Increase in investment income	30	30	0	G	30	0	G	Nemashe Sivayogan		
CSREP 2019-20 (5)	CHAS dividend	40	40	0	G	40	0	G	Ian McKinnon		
	Total Corporate Services Department Savings for 2019/20	1,484	1,401	83		1,449	35				

Ref	Description of Saving	2019/20 Savings Required £000	2019/20 Savings Expected £000	Shortfall	2019/20 RAG	2020/21 Savings Expected £000	2020/21 Expected Shortfall £000	2020/21 RAG	Responsible Officer	Comments	R /A Included in Foreca: Over/Underend? Y/N
	SUSTAINABLE COMMUNITIES										1
E4	Income from Merantun Development Limited for services provided to the company by LBM	100	95	5	A	100	0	G	James McGinlay		Y
ENV1819-05	Highways advertising income through re-procurement of the advertising contract for the public highway. New contract due to be in place by last quarter of 2019/20.	55	28	27	R	55	0	G	James McGinlay	New contract expected to commence in the final quarter of 2019/20, so full saving won't be achieved this financial year.	Y
	PUBLIC PROTECTION					_					
ENR1	Further expansion of the shared service.	100	100	0	Α	100	0	Α	Cathryn James		N
E1	Investigate potential commercial opportunities to generate income from provision of business advice. This follows on from the expansion of the RSP to include Wandsworth from November 2017, and increased resilience.	60	0	60	R	60	0	A	Cathryn James	This saving is conditional on income being generated from chargeable business advice/consultancy. A new income generating Business Development team has been establishe as part of the Regulatory Services Partnership restructure, which will now look to deliver these savings. However, it is unlikely to be delivered this financial year.	
ENR4	Charge local business' for monitoring of their CCTV	100	0	100	R	0	100	R	Cathryn James	Alternative Saving Required.	Υ
ENV1819-03	The objective of the proposal is to support the delivery of key strategic council priorities including public health, air quality and sustainable transportation, in addition to managing parking, kerbside demand and congestion. Whilst implementation of the proposals will have the incident effect of generating additional revenue, it is difficult to assess the level of change in customer behaviour and any subsequent financial impact arising from the changes. This will be monitored after implementation and any resulting impacts will be considered during the future years' budget planning cycles. The above will be subject to the outcome of the consultation process in 2019.	1,900	950	950	R	1900	0	А	Cathryn James	The implementation date for the revised charges is still subject to committee approval. The original savings target was base on an October go live date. It is felt that a more prudent approach to the likely implementation date should be reflecte in the savings targets.	
ALT2	Reduction of 2fte from the Parking establishment in administrative/processing roles as a result of the impending new permit system	57	57	0	G	57	0	G	Cathryn James		Υ
ALT3	Reduction in the number of pay & display machines required.	14	3	11	R	14	0	G	Cathryn James		Y
ENR9	PUBLIC SPACE  Increase level of Enforcement activities of internal team ensuring the operational service is cost neutral	200	200	0	А	200	0	А	John Bosley	This saving is currently being miltigated by the additional revenue delivered by the external enfocement contractor. (£140k) additional / alternative saving of £60k needs to agreed.	Υ
E2	Thermal Treatment of wood waste from HRRC	30	0	30	R	0	30	R	John Bosley	Saving rejected by members due to impact on recycling rate and reputational damage.	Y
EV08	Increased recycling rate by 3% following education and communications activity funded by WCSS. This will be driven by the incentivisation and education programmedue to commence in March 2014.	250	250	0	G	250	0	G	John Bosley		N
ALT4	Environmental Enforcement - Maintain a payment rate of 70% for all FPN issued.	54	54	0	G	54	0	G	John Bosley		Y
E5	Letting of remaining vacant facilities in Greenspaces	50	0	50	R	50	0	Α	John Bosley		Υ
E6	Increased tenancy income in Greenspaces	40	0	40	R	40	0	R	John Bosley	Alternative saving required	Y
ENR10	Two year extension of the GLL contract	300	300	0	G	300	0	G	John Bosley		N
ENV1819-01	Five year extension of the GLL contract	60	60	0	G	60	0	G	John Bosley		N

									20/11/2019	APPENDIX 6	
DEPARTME	NT: COMMUNITY & HOUSING SAVINGS PROGRESS 2019/20										
Ref	Description of Saving	2019/20 Savings Required £000	2019/20 Expected Savings £000	Shortfall £000	RAG	2020/21 Savings Expected £000	2020/21 Expected Shortfall £000	20/21 RAG	Responsible Officer	Comments	R /A Included in Forecast Over/Unders pend? Y/N
	Adult Social Care										
	Housing Related Support:-The purpose of the project is to review existing service provision linked to original SP funding, identify gaps and utilise the data to inform a new set of contract specifications to support the reprocurement of services aligned with the Council's Community and Housing strategic priorities. The objective of the project is to deliver successful procurement of contracted services that demonstrate effective outcomes for service users, effective performance management framework and value for money services.	309	306	3	G	309	0	G	Steve Langley	Work to manage the budget has brought delivery close to the target and work is continuing to make up the small shortfall in year	Y
CH39	Extra Care Contracts:-This reduced savings of £57k is targeted on contract efficiencies and non-statutory support hours; eligible social care needs will not be affected. Providers will seek alternative resources to provide this support. Service will ensure that new specification requires providers to seek other support for residents. Impact will be reviewed as part of each service users annual review.	57	57	0	G	57	0	G	John Morgan	Achieved	Y
	<b>Promoting Independence:-</b> The aim of this proposal has been to support people to remain independent and well. To support them to achieve their desired outcomes by enabling them to remain in their own homes, close to their friends, families, support networks and local communities.	553	553	0	G	553	0	G	John Morgan	Achieved	Y
age 6	Home Care:-The aim of this proposal is to maximise the benefit of the new home care contract arrangements. The new arrangements were implemented from February 2018. With a year to get established, it is planned to start to transfer cases with legacy providers who are not on the new contract as either prime or back-up providers. Some of these contracts are at higher hourly rates, so the transfer will generate a saving with no reduction in care.  New care providers will be required to use a care visit monitoring system, which should increase the reliability of care.	301	301	0	G	301	0	G	John Morgan	Achieved	Y
CH88	Home Care Monitoring System:-The aim of this proposal is to roll out a home care monitoring system for all home care providers to ensure that we can monitor the delivery of home care visits.	40	40	0	G	40	0	G	John Morgan	Achieved through Forum. The plan is to enrol all major home providers on to the home monitoring system and only seek variations for when there is a need to utilise specialist providers as required.	Y
	Older People Day Care Activities:-As less people are choosing to attend these formal day centre we currently having increasingly vacancies within these provisions which are not been utilised. The proposal seeks to assess and analyse the demand and supply of activity aimed at supporting older people to access community activity. This will objectively look at the supply of building based and non-building based activity, its utilisation and the limitations on providing what people expect and need within the current model. It is envisaged that this will include a rationalisation and reduction of the current level of building based 'day centre' activity. This is based on current demand statistics and will include consideration of the effect of 2018/19 reductions in contracted day centre services; which is covered in a separate EIA for that specific proposal.	236	118	118	R	236	0	G	Richard Ellis	Engagement with the new owner has established an agreed timeline that means that the majority of savings will not be achieved until the new year. The work is underway to ensure that delivery	Y
	Subtotal Adult Social Care	1,496	1,375	121		1,496	0				
	Library & Heritage Service										
CH67	Merton Arts Space income	38	38	0	G	38	0	G	Anthony Hopkins	On track	Y

									20/11/2019	APPENDIX 6	
DEPARTM	ENT: COMMUNITY & HOUSING SAVINGS PROGRESS 2019/20										
Ref	Description of Saving	2019/20 Savings Required £000	2019/20 Expected Savings £000	Shortfall £000	RAG	2020/21 Savings Expected £000	2020/21 Expected Shortfall £000	20/21 RAG	Responsible Officer	Comments	R /A Included in Forecast Over/Unders pend? Y/N
	Total C & H Savings for 2019/20	1,534	1,413	121		1,534	. 0				

Ref	NT: CHILDREN, SCHOOLS AND FAMILIES - PROGRESS ON SA	2019/20 Savings Required £000	2019/20 Savings Expected £000	Shortfall	19/20 RAG	2020/21 Savings Expected £000	2020/21 Expected Shortfall £000	20/21 RAG	Responsible Officer	Comments	R /A Included in Forecast Over/Unders end? Y/N
	Education  Review Early Years: raise income or cease some services in preparation for 2020 where we'd consider withdrawing from direct provision of a childcare offer.	49	49	0	G	49	0	G	Jane McSherry		
CSF2018-04	Review schools trade offer, raise charges or consider ceasing services from 2020.	30	30	0	G	30	0	G	Jane McSherry		
	Reorganisation of Admissions, My Futures and School Improvement Teams and reduction in contribution to the MSCB (Safeguarding Partnership)	100	100	0	G	100	0	G	Jane McSherry		
	Reduction of SENDIS early intervention service and reduction in spend associated with the introduction of the web based EHCP Hub  Children Social Care & Youth Inclusion	72	72	0	G	72	0	G	Jane McSherry		
CSF2018-01	Reduced costs/offer through the national centralised adoption initiative	30	30	0	G	30	0	G	El Mayhew		
CSF2018-02	Reorganisation of the Children with Disability (CWD), Fostering and Access to Resources (ART) teams and a review of the Common and Shared Assessment (CASA) service.	130	130	0	G	130	0	G	El Mayhew		
CSF2018-05	Delivery of preventative services through the Social Impact Bond	45	45	0	R	45	0	R	El Mayhew	We expect to achieve the savings target as numbers of LAC are stable. The overall service will still overspen however because UASC costs have increased over the past few years and the growth received was not sufficient to offset this pressure. Placements are reviewed on an ongoing basis and detailed analysis to back up movement caseloads and placement costs reported to DMT.	Y
CSF2018-06	South London Family Drug and Alcohol Court commissioning	45	45	0	R	45	0	R	El Mayhew	We expect to achieve the savings target as numbers of LAC are stable. The overall service will still overspen however because UASC costs have increased over the past few years and the growth received was not sufficient to offset this pressure. Placements are reviewed on an ongoing basis and detailed analysis to back up movement caseloads and placement costs reported to DMT.	Y
	Further reduction in staffing at Bond Road. This will include a FGC post and a contact worker.	71	71	0	G	71	0	G	El Mayhew		
	Total Children, Schools and Families Department Savings for 2019/20	572	572	0		572	0				

### **APPENDIX 7**

Department	Target Savings 2018/19	2018/19 Shortfall	2019/20 Projected shortfall	2020/21 Projected shortfall
	£000	£000	£000	£000
Corporate Services	2,024	505	395	10
Children Schools and Families	489	0	0	0
Community and Housing	2,198	442	0	0
Environment and Regeneration	926	523	147	47
Total	5,637	1,470	542	57

#### **DEPARTMENT: CORPORATE SERVICES - PROGRESS ON SAVINGS 18-19**

Ref	Description of Saving	2018/19 Savings Required £000	2018/19 Shortfall	18/19 RAG	2019/20 Expected Shortfall £000	19/20 RAG	2020/21 Expected Shortfall £000	20/21 RAG	Responsible Officer	Comments
	Infrastructure & transactions									
CS2015-10	FM - Energy invest to save	465	465	R	365	A	0	ര	Richard Neal	The capital spend to achieve this was slipped and hence the saving was delayed with £100k expected in 19/20 and the balance in 20/21. In 19/20 the unachieved saving will be met from the Corporate Services reserve.
CSREP 2018- 19 (13)	Business Improvement - Business Systems maintenance and support reduction	10	10	R	10	R	10	R	Clive Cooke	Saving to be reviewed during 19/20 to identify if this can be met or if a replacement saving is required.
CSREP 2018- 19 (14)	M3 support to Richmond/Wandsworth	20	20	R	20	R	0	A	Clive Cooke	This is dependent on agreement with RSP, may be at risk if they don't migrate to M3 system.
	Corporate Governance									
CSD43 T	Share FOI and information governance policy with another Council	10	10	R					Karin Lane	Replacement saving identified. From 19/20 this saving will be replaced by a reduction to the Corporate Governance AD's budget
- age	Total Corporate Services Department Savings for 2018/19	505	505		395		10			

#### DEPARTMENT: ENVIRONMENT & REGENERATION SAVINGS PROGRESS: 2018-19

#### APPENDIX 7

	RTMENT: ENVIRONMENT & REG	LINEIVALI	ON SAVIN	IGO FAC	GKE.	JJ. 2010-1	9					APPENDIX 7	
Ref	Description of Saving	2018/19 Savings Required £000	2018/19 Savings Expected £000	Shortfall	18/19 RAG	2019/20 Savings Expected £000	2019/20 Expected Shortfall £000	19/20 RAG	2020/21 Expected Shortfall £000	20/21 RAG	Responsible Officer	Comments	R /A Included Forecast Over/Undersp nd? Y/N
	SUSTAINABLE COMMUNITIES												.,,,
ENV20	D&BC: Increased income from building control services.	35	0	35	R	35	0	G	0	G	James McGinlay	Based on the P5 forecast, the income targets are now being achieved.	N
	PUBLIC PROTECTION												
ENV07	Parking: Reduction in supplies &	60	13	47	R	13	47	R	47		Cathryn James	Saving has been reviewed and a part-alternative saving is	Y
	services/third party payment budgets.	00	13	41	, K	13	47	Α.	47	Α.	Callifyir James	required.	1
ENV08	Regulatory Services: Funding of EH FTE by public health subsidy. As agreed between DPH and Head of PP.	40	0	40	R						Cathryn James	Alternative saving has been agreed for 2019/20.	Y
ENV09	Regulatory Services: Investigate potential commercial opportunities to generate income	50	0	50	R	50	0	A	0	A	Cathryn James	This saving is conditional on income being generated from chargeable business advice/consultancy. A new income generating Business Development team has been established as part of the Regulatory Services Partnership restructure, which will now look to deliver these savings.	Y
ENR2	and off street)	44	0	44	R	44	0	G	0	G	Cathryn James		Y
ENR3	Parking & CCTV: Increase the cost of existing Town Centre Season Tickets in Morden, Mitcham and Wimbledon.	17	0	17	R	17	0	G	0	G	Cathryn James	Saving is being delayed as it will now form part of the wider discussion on parking charges.	Y
ALT1	Parking: The further development of the emissions based charging policy by way of increased charges applicable to resident/business permits as a means of continuing to tackle the significant and ongoing issue of poor air quality in the borough.	440	390	50	R	440	0	G	0	G	Cathryn James		N
ENV32		30	0	30	R						John Bosley	Alternative saving has been agreed for 2019/20.	Y
ENR6	requirements Waste: Wider Department restructure in Waste Services	200	0	200	R	100	100	R	0	A	John Bosley	This was not delivered in 2018. Review of the current wider Public Space structure is being assesed and business needs along with resource gap being identified.	Y
ENR7	Transport Services: Shared Fleet services function with LB Sutton	10	0	10	R						John Bosley	Alternative saving has been agreed for 2019/20.	Y
	Total Environment and Regeneration												

	Updated 20/11/2019										APPENDIX 7
EPAR	TMENT: COMMUNITY & HOUSING SAVI	NGS PRO	GRESS 2	2018/19							
Ref	Description of Saving	2018/19 Savings Required £000	Shortfall £000	RAG	2019/20 Savings Expected £000	2019/20 Expected Shortfall £000	19/20 RAG	2020/21 Expected Shortfall £000	19/20 RAG	Responsible Officer	Comments
	Adult Social Care										
CH73	A review of management and staffing levels of the AMH team in line with the reductions carried out in the rest of ASC.	100	23	R	100	0	G	0	G	Richard Ellis	Balance deferred to 2019/20
CH36	Single homeless contracts (YMCA, Spear, Grenfell) - Reduce funding for contracts within the Supporting People area which support single homeless people -Reduced support available for single homeless people - both in terms of the numbers we could support and the range of support we could provide. In turn this would reduce their housing options. (CH36)	38	38	R	38	0	G	0	G	Steve Langley	£38k deferred to 2019/20
CH71	Transport: moving commissioned taxis to direct payments. Service users can purchase taxi journeys more cheaply than the council.	50	50	R	50	0	R	0	G	Phil Howell	Deferred to 2020/21.
Page	Reviewing transport arrangements for in-house units, linking transport more directly to the provision and removing from the transport pool.	100	100	R	100	0	R	0	G	Richard Ellis	£100k deferred to 2020/21. Part of the Transport review which is about to commence
CH74 2	The implementation of the MOSAIC social care system has identified the scope to improve the identification of service users who should contribute to the costs of their care and assess them sooner, thus increasing client income.  Assessed as a 3% improvement less cost of additional staffing	231	231	R	231	0	G	0	G	Richard Ellis	Team resources have increased an this has enabled to team to catch up on reviews and nil payers, which ha netted more then £200k in additional income
	Total C & H Savings for 2018/19	519	442		519	0		0			

#### **DEPARTMENT: CHILDREN, SCHOOLS AND FAMILIES SAVINGS PROGRESS 2018/19**

R	Ref	Description of Saving	2018/19 Savings Required £000	Shortfall £000	RAG	E	2019/20 Savings Expected £000	2019/20 Expected Shortfall £000	19/20 RAG	2020/21 Expected Shortfall £000	19/20 RAG	Responsible Officer	Comments	R /A Included in Forecast Over/Underspe nd? Y/N
Total 2018		ren, Schools and Families Department Savings for	489	0			489	0		0				

There were no red savings for CSF

### **APPENDIX 8**

Department	Target Savings 2017/18	2017/18 Shortfall	2018/19 shortfall	2019/20 Projected shortfall
	£000	£000	£000	£000
Corporate Services	2,316	196	0	0
Children Schools and Families	2,191	7	0	0
Community and Housing	2,673	0	0	0
Environment and Regeneration	3,134	2,188	694	305
Total	10,314	2,391	694	305

#### DEPARTMENT: CHILDREN, SCHOOLS AND FAMILIES - PROGRESS ON SAVINGS 17-18

Ref	Description of Saving	2017/18 Savings Required £000	2017/18 Expected Shortfall £000	17/18 RAG	2018/19 Shortfall £000	18/19 RAG	2019/20 Expected Shortfall £000	19/20 RAG	Responsible Officer	Comments	R /A Included in Forecast Over/Undersp end? Y/N
CSF2012-07	Children Social Care  Family and Adolescent Services Stream - Transforming Families (TF), Youth Offending Team (YOT) and in Education, Training and Employment (ETE). 2016/17 savings will be achieved by the closure of Insight and deletion of YJ management post.	100	7	R	0	G	0	G	Paul Angeli	The ETE saving was delivered from July 2017 and the short for the first quarter covered through reduced grant-funding for targeted intervention services.	N
	Total Children, Schools and Families Department Savings for 2017/18		7		0		0				

#### **DEPARTMENT: CORPORATE SERVICES - PROGRESS ON SAVINGS 17-18**

76

Ref	Description of Saving	2017/18 Savings Required £000	2017/18 Shortfall	17/18 RAG	2018/19 Shortfall £000	18/19 RAG	2019/20 Expected Shortfall £000	19/20 RAG	Responsible Officer	Comments
	Business improvement									
CSD42	Restructure functions, delete 1 AD and other elements of management	170	70	R					Sophie Ellis	Replacement saving identified and approved for 18/19 - CSREP 2018-19 (1-16)
CS2015-	Staffing support savings	13	13	R					Sophie Ellis	Replacement saving identified and approved for 18/19 - CSREP 2018-19 (1-16)
	Infrastructure & transactions									
	Apply a £3 administration charge to customers requesting a hard copy paper invoice for services administered by Transactional Services team	35	35	R					Pam Lamb	Replacement saving identified and approved for 18/19 - CSREP 2018-19 (1-16)
	Resources									
CSD26	Delete 1 Business Partner	78	78	R	0	G		G	Caroline Holland	Due to delays in projects this saving was not achieved until 18/19
Ġ.	Total Corporate Services Department Savings for 2017/18		196		0		0			

Pag	
ge	
77	

	Updated 20/11/19										APPENDIX 8	
DEPART	MENT: COMMUNITY & HOUSING SAVINGS PRO	GRESS 20	017/18									
Ref	Description of Saving	2017/18 Savings Required £000	2017/18 Shortfall £000	17/18 RAG	:	2018/19 Shortfall £000	18/19 RAG	2019/20 Expected Shortfall £000	19/20 RAG	Responsible Officer	Comments	R /A Included in Forecast Over/Underspend ? Y/N
	Adult Social Care											
	Total C & H Savings for 2017/18										No Reds	

# Page 78

#### **DEPARTMENT: ENVIRONMENT & REGENERATION SAVINGS PROGRESS: 2017-18**

Ref	Description of Saving	2017/18	2017/18	Shortfall	17/18		2018/19	2018/19	18/19		2019/20	2019/20	19/20	Comments	R /A Included
		Savings Required £000	Savings Achieved £000		RAG		Savings Expected £000	Shortfall £000	RAG		Savings Expected £000	Expected Shortfall £000	RAG		in Forecast Over/Unders pend? Y/N
	SUSTAINABLE COMMUNITIES					П									
ER23b	Restructure of team to provide more focus on property management and resilience within the team.	18	0	18	R		0	18	R		18	0	A	Business Case for restructure in progress, but due to the delay it's unlikely to be fully achieved this financial year. Saving being achieved through rents (reported through monthly budget return).	Y
D&BC1	Fast track of householder planning applications	55	0	55	R									A replacement saving (ALT1) implemented in 2018/19, was agreed by Cabinet in November 2017.	N
D&BC2	Growth in PPA and Pre-app income	50	0	50	R									A replacement saving (ALT1) implemented in 2018/19, was agreed by Cabinet in November 2017.	N
D&BC3	Commercialisation of building control	50	0	50	R									A replacement saving (ALT1) implemented in 2018/19, was agreed by Cabinet in November 2017.	N
	Deletion of 1 FTE (manager or deputy) within D&BC	45	0	45	R		45	0	G		45	0	G		N
D&BC5	Eliminate the Planning Duty service (both face to face and dedicated phone line) within D&BC	35	0	35	R	Н								A replacement saving (ALT1) implemented in 2018/19, was agreed by Cabinet in November 2017.	N
D&BC6	Stop sending consultation letters on applications and erect site notices only	10	0	10	R	П								A replacement saving (ALT1) implemented in 2018/19, was agreed by Cabinet in November 2017.	N
ENV15	Reduction in street lighting energy and maintenance costs. Would require Capital investment of c£400k, which forms part of the current capital programme - Investment in LED lights in lamp Colum stock most capable of delivering savings	148	100	48	R		148	0	G		148	0	G		N
ENV20	Increased income from building control services.	35	0	35	R									A replacement saving (ALT1) implemented in 2018/19, was agreed by Cabinet in November 2017.	N
E0844	PUBLIC PROTECTION	400		400	,		400				400				
E&R14	Further expansion of the Regulatory shared service.	100	0	100	К		100	0	G		100	0	G		Y
ENV02	Review the current CEO structure, shift patterns and hours of operation with the intention of moving toward a two shift arrangement based on 5 days on/2 days off.	190	0	190	R		0	190	R		0	190	R	Alternative saving required	Y
ENV03	Reduction number of CEO team leader posts from 4 to 3	45	0	45	R	Ħ	0	45	R		0	45	R	Alternative saving required	Y
ENV06	Reduction in transport related budgets	46	0	46	R	П								A replacement saving (ALT1) implemented in 2018/19, was agreed by Cabinet in November 2017.	N
ENV09	Investigate potential commercial opportunities to generate income	50	7	43	R		0	50	R		50	0	Α		Y
	PUBLIC SPACE					H									
	joint procurement of waste, street cleansing, winter maintenance and fleet maintenance services (Phase C)	1,500	795	705	R		1,257	243	R		1500	0	Α	Actual savings delivered are being monitored closely	N
	Joint procurement of greenspace services as part 2 of the Phase C SLWP procurement contract with LB Sutton	160	44	116	R		160	0	G		160	0	G		N
ENV12	Loss of head of section/amalgamated with head of Greenspaces	70	0	70	R		0	70	R		0	70	R	Saving has been delayed but in the process of being reviewed but ot expected to be achieved until 2020/21.	N
ENV13	Staff savings through the reorganisation of the back office through channel shift from phone and face to face contact.	70	0	70	R		70	0	G		70	0	G		N
ENV18	Increased income from events in parks	100	0	100	R									A replacement saving (ALT1) implemented in 2018/19, was agreed by Cabinet in November 2017.	N
	Reduction in the grant to Wandle Valley Parks Trust	6	0	6	R		6	0	G		6	0	G		N
	Further savings from the phase C procurement of Lot 2.  Department restructure of the waste section	160 191	0	160 191	R R		82 191	78 0	R G		160 191	0	G		N Y
						$\Box$									
	Total Environment and Regeneration Savings	3,134	946	2,188			2,059	694		1 1	2,448	305			

**Committee: Cabinet** 

Date: 16 December 2019

Wards: ALL

## Subject:

Lead officer: Chris Lee, Director Environment & Regeneration

Lead member: Councillor Tobin Byers, Cabinet Member for Adult Social Care, Health

and the Environment

Contact officer: John Bosley, Assistant Director of Public Space Contracts &

Commissioning

#### Recommendations:

A. The Cabinet notes the contents of the local improvement plan prepared by Veolia, the Council's street cleansing service provider.

- B. The Cabinet requests the improvement plan, focused on improved street cleansing outputs, is supported by the Council's client monitoring team through enhanced Officer monitoring of Veolia's service deliverables.
- C. That Officers work collaboratively with Veolia to identify areas of improved service delivery as outlined in the improvement plan in the future initiatives section.
- D. That Officers regularly review the progress and delivery of the local improvement plan until completion.

#### 1 PURPOSE OF REPORT AND EXECUTIVE SUMMARY

- 1.1. To report to Cabinet and make available the local improvement plan prepared by the Council's service provider for street cleansing service, Veolia UK Ltd.
- 1.2. The plan was prepared as part of an outcome from the Waste and Street Cleansing service performance report as reported to the Sustainable Communities Scrutiny and Overview Community.
- 1.3. Veolia had agreed to prepare a plan to address deficiencies on the service provision that had been identified by the Council's client management team and by a subsequent field visit led by Veolia through the borough (East & West) with the Cabinet Member, Cllr Byers.
- 1.4. The local improvement plan has been developed to provide focused improvements with prioritisation given to areas where improvements are most needed to meet desired standards. It is the intention of the plan to support contract-wide improvements through staff training, the review of working methods (i.e. hand tools utilised) and localised improvements, such as deep cleanses of 'hot spots'.
- 1.5. It had been the aim to raise this matter at the 11 November Cabinet meeting, but further advice had determined that the contents of the report may have

been contentious due to the General Election that had commenced during this period.

#### 2 DETAILS

- 2.1. The local improvement plan is attached as an appendix to this report and is comprised of a detailed report and an action summary plan.
- 2.2. The actions agreed as part of this plan have been suggested by Veolia as areas of improvement, additions to the service and amendments to current operational methods in order to improve the service efficiency and delivery of the cleansing service.
- 2.3. The main elements of the local improvement plan are as follows;
  - (i) Changes to the supervisory structure
  - (ii) Training, retraining and measuring staff outputs
  - (iii) Changes to the schedules of cleansing routes
  - (iv) Targeted deep cleansing of identified areas
  - (v) Future improvements: i.e. development of East borough sub-depot, pavement cleansing by mechanical sweeper trial and re-scheduled of Public Rights of Ways cleansing.
- 2.4. The elements outlined within this report should be considered with and will complement recent development work being undertaken by the service. Areas being reviewed and developed include the recent *draft* Fly-tipping Strategy and supporting action plan, the Neighbourhood Recycling Centre consultation, Member engagement meetings, review of waste collection arrangements for flats above shops and litter bin review.

#### 3 ALTERNATIVE OPTIONS

3.1. None for the purposes of this report.

#### 4 CONSULTATION UNDERTAKEN OR PROPOSED

4.1. The results of the 2019 Residents Survey have provided detailed insight in areas of improvement required by the service. Whilst the holistic service change to waste service collections has yielded substantial improvement in waste minimisation and improved recycling levels, the local improvement plan and focus on the Council's client management team at this time is on improving resident satisfaction ratings for street cleansing services, including how we deal with litter and fix fly-tipping reports.

#### 5 TIMETABLE

- 5.1. The local improvement plan has commenced in September and will be delivered over the course of the 2019/20 year. Further amendments or changes to the service delivery model will be implemented by Veolia as improvements to the service.
- 6 FINANCIAL, RESOURCE AND PROPERTY IMPLICATIONS

6.1. The additional resources and changes imposed by the local improvement plan are delivered by the standards contract payments, with additions or enhancements being borne by Veolia.

#### 7 LEGAL AND STATUTORY IMPLICATIONS

7.1. None for the purpose of this report.

## 8 HUMAN RIGHTS, EQUALITIES AND COMMUNITY COHESION IMPLICATIONS

8.1. Further refinements to or improvements of the service have been considered and are subject to the original scope of service. No direct changes which have the potential to impact human rights, equalities or community cohesion have been identified.

#### 9 CRIME AND DISORDER IMPLICATIONS

9.1. None for the purposes of this report.

#### 10 RISK MANAGEMENT AND HEALTH AND SAFETY IMPLICATIONS

10.1. The direct management of risk and health and safety provision for this service area is managed by the Clients contract management team. There are no further changes or impacts envisaged due to the contents of this report.

## 11 APPENDICES – THE FOLLOWING DOCUMENTS ARE TO BE PUBLISHED WITH THIS REPORT AND FORM PART OF THE REPORT

Veolia's Local Improvement Plan and supporting action plan summary.

#### 12 BACKGROUND PAPERS

12.1. Please note and refer to the Sustainable Communities Scrutiny and Overview Committee report on Veolia's waste and street cleansing service performance. A link to the report can be found - hyperlink to report here.





## **Background:**

The waste and street cleansing service was scrutinised by the Sustainable Communities Overview and Scrutiny Panel on Tuesday, 3 September 2019. Veolia presented the progress currently made across the borough and noted the improvements still required in the street cleansing standards being delivered in some areas of the borough of Merton. Particularly, the Wards in the east of the borough around Mitcham were initially prioritised.

Prior to the meeting, Scott Edgell - General Manager for South London - attended a 'street inspection drive around' with the Cabinet Member for Adult Social Care, Health and the Environment, the Director of Environment & Regeneration and the Assistant Director of Public Space on Friday, August 30th 2019.

A localised plan to address improvements was offered during the committee meeting with the aim of improving the outcomes as observed during the inspection. Veolia has commenced a number of interdependent initiatives that make up the Local Improvement Plan (LIP). Those initiatives include;

- Changes to the supervisory structure
- Training, retraining and measuring of the on-street staff
- Changes to the routes for the on street staff
- Deep cleansing area by area
- Future initiatives
  - Mitcham sub-depot
  - Mechanical pavement sweeper trial
  - PROWs

#### Changes to the supervisory structure

From September 23rd there has been an additional Environmental Manager (EM) assigned to the East of the Borough. Their duties are focused on the barrow sweepers, ensuring that they are using the correct equipment at all times - litter pickers have been removed from all barrow sweepers except those in Town Centres to improve sweeping outputs and emphasis has been given to the green-bagged arisings to ensure only in the designated drop off points are used. In addition, added focus has been given to tree-base cleansing activities, weeding and detritus removal from footways and channels.

The additional EM is further supplemented by a Foreperson to ensure that each of the barrow sweepers are using the correct equipment, the additional EM is further supplemented by a Foreperson to ensure that each of the barrow sweepers are using the correct equipment, the additional EM is further supplemented by a Foreperson to ensure that each of the barrow sweepers are using the correct equipment, the additional EM is further supplemented by a Foreperson to ensure that each of the barrow sweepers are using the correct equipment, the additional EM is further supplemented by a Foreperson to ensure that each of the barrow sweepers are using the correct equipment, the additional EM is further supplemented by a Foreperson to ensure that each of the barrow sweepers are using the correct equipment, the additional EM is supplemented by a Foreperson will drive standards -



measured against the Veolia training manual for street sweeping - and ensure that each of the barrow sweepers are adhering to their schedules and/or identify the areas within their schedules that require attention (see below).

#### Training, retraining and measuring the on street staff

Following contract improvement discussions in July 2019, each of the barrow sweeping staff across the contract have been re-inducted, supported by the SLWP manual. All of the barrow sweepers - except those in town centres - had their litter pickers removed and were informed that if standards did not improve, they would be subject to a personal Performance Improvement Plan (PIP).

PIPs measure performance over a 12 week period with appraisals within the timeframe and if staff do not raise their output to the expected levels after 12 weeks, duties are amended or ultimately the staff may leave the business.


Part of a PIP is having measurable outputs for the staff to achieve. It is important to note that Veolia have utilised street cleansing manuals for other contracts and have now adopted this practice for the SLWP in order to establish improved baseline services.

The SLWP manual covers generic practices like booking on shift and PPE standards but also covers sweeping task specific items such as;

- The barrow and the use of the tools provided
- Areas to be cleaned
- The required quality of cleansing
- Wheeling and parking the barrow

#### Images from the manual.





Page 84



#### Images from the manual





Each of the staff during their re-inductions had the expectations of them reinforced. Each staff member will also receive a copy of the SLWP manual and will sign to say they have received them and that they understand the requirements of the manual with regards to cleansing practices and quality. Ultimately, those staff that repeatedly fail to meet the requirements will be assigned to other duties or leave the business.

#### Changes to the routes for the on-street staff

The allocation of resources across the Central & East of the borough was reviewed. The Pollards Hill Ward was identified as an area of concern. The resources within the Ward were completely re-routed as the area was effectively split into two. The maps on the attached appendix illustrate how the Ward was allocated before the changes and the new 'beats' for the sweepers to cover following the review.



#### Deep cleansing area by area

We have assisted the barrow sweepers by carrying out 'deep cleanses' to bring the footways and channels to a point where the barrow sweepers will be in a position to maintain the standards on their next visits without assistance.

The areas designated for deep cleanses in the first phase are;

- The Pollards Hill ward
- The Eastfields area within the Figges Marsh Ward and then;
- The Graveney Ward

Upon the completion of the current deep cleanse programme the resources and requirement will be reviewed according to local requirements and identified 'hot spots'.

Below are images following the deep cleansing activities carried out in the Pollards Hill ward.

#### Berkshire Way







### **Conway Gardens**








Lancaster Avenue





#### Middlesex Road





Northumberland Gardens / Southampton Gardens









#### **Tavistock Crescent**





Yorkshire Road



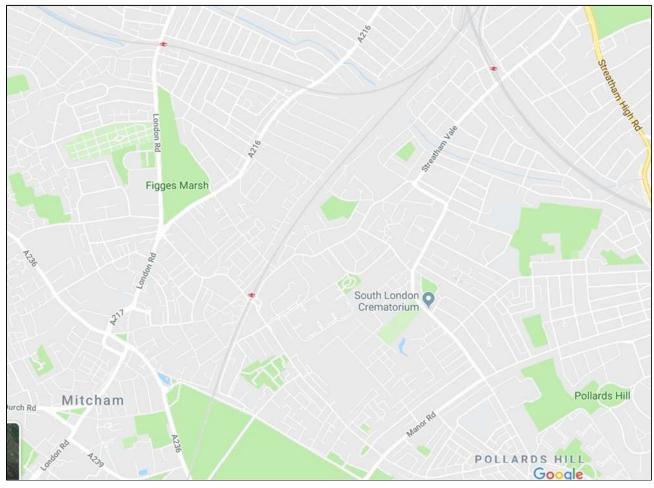


Page 89



#### **Future Initiatives**

Within the LIP Veolia expressed a desire to work with LB Merton and identify a site for a Mitcham 'sub depot' at the London Road Cemetery to improve presence and the service's ability to respond to local issues.



Veolia's objectives for a sub-depot

- To create a cleansing 'Village' with local buy-in from the staff and public alike
- Infrastructure Veolia will provide a temporary office building if a chosen sites can accommodate.
  - It is intended that an office will allow staff to meet their managers within their area of works rather than travelling to Lower Morden
  - This building would also be the home of the "Mitcham Village Surgery" where by appointment - members of the public could meet the local management and officers to address any local concerns and effect faster remedies.
- Safe overnight storage for street clapsing log ows.
- The potential for an off-street store for green-bagged arisings



- 20m³ RORO bin to be installed if the site can accommodate.
- An area mobilisation and debrief point for;
  - Local barrows
  - Compact and subcompact mechanical sweepers and;
- An area to potential accommodate a tipping point for subcompact mechanical sweepers to improve the productivity of this equipment.

Allowing for some of the resources to be mobilised from within Mitcham will allow them to spend less time travelling and more time working in the Town Centre areas before the 08:00 threshold to achieve 'Grade A'.

The ability to tip 'on-site' and will further reduce 'down time' for any subcompact mechanical sweepers we mobilise from the site and thus increase their output.

The generation and storage of green sacks by barrow sweepers has been a discussion point since the start of the contract. Dependent on the location of any sub depot in relation to the sweeping rounds, one or more barrow sweepers would have the opportunity to store their arisings off-street.

#### Pavement mechanical sweeper trial

In late October / Early November 2019 Veolia will trial the Tennant 636 subcompact pavement sweeper and/or the Tennant 500ze electric subcompact pavement sweeper. As the images

suggest the units are virtually identical other than how they are powered. The 500ze has the added benefit of low-noise running which can be advantageous in Town Centre areas when carrying out

the early morning cleansing before the between 06:00 and 08:00 to bring them up to standard.

#### The Tennant 636 Pavement Sweeper



#### The Tennant 500ze Electric Pavement Sweeper





Following any town centre duties, the pavement sweepers would then be deployed to assist the barrow sweepers delivering high quality, uniform standards of cleansing on footways.

Mechanised pavement sweepers raise the profile of the cleansing services to the public and improve the perception of the service.

With this level of assistance from the mechanical units the barrow sweepers can concentrate their efforts on using hand tools to cleanse the channels between parked cars that is impossible for the assigned channel sweepers to access.

Although these machines have limited capacity (0.75m³ in the ze model or 1.0m³ in the diesel powered 636), the proximity of Mitcham to the Viridor Beddington site will allow the machines to be productive.

If we are successful in securing a sub-depot in Mitcham and the trial is successful, Veolia's desire is that any subcompact would be mobilised from the sub-depot and would also tip there directly into a 20m³ RORO bin to further increase the productivity.

#### **Public Rights of Way (PROWs)**

Veolia have been in discussion with the Assistant Director to address improvements in the service delivery in the Public Rights of Way (PROWs) using a dedicated staffing resource. The discussions have centred around the sole use of the Sheltered Team to undertake this work, allowing them to work together as a team with the required level of supervision.

#### Re-evaluation and Progress

Although operations are still ongoing, we aim to see an improved and sustained level of performance. Veolia will be arranging for a further Borough inspection with the Cabinet Member, Director and Assistant Director to demonstrate the improvements made and the challenges we face. During the monthly contract meetings, we will report on the progress made to the LIP until the completion of the identified actions.

### Veolia - Local Improvement Plan

Authority: LB Merton

Prepared by: Scott Edgell

Version: 1.2

Status of LIP:	
Status of LIP:	

ID#	Investment	Priority	Title/Description	How success is Measured	Actions	Expected Start Date	Review Period
M.LIP01	Staffing	High	Additional EM assigned to the East of the Borough	Hours Worked	Focus on improved standards of teams deployed; Delivery success managed through management 1:1	23 September 2019	Quarterly
M.LIP02	Staffing	Normal	Circular review of barrow crew performance	Improved street grading	Improved use of sweeping equipment Focus on weeding & street tree bases Improved detritus cleansing	30 September 2019	Weekly
M.LIP03	Staffing	High	Re-Induction of street cleansing staff	% Staff Trained	Re-induction of all staff with subsequent Performance Improvement Plans being used to raise standards	08 July 2019	Monthly
M.LIP04	Resource	Normal	Issuing of SLWP manual	% Staff signed for manual	The SLWP manual clearly states standards required and supports routine business processes	23 September 2019	Monthly
M.LIP05	Resource	High	Re-routing of sweeping schedule in affected Wards (East)	% Completion of Re-scheduling	Weaknesses were identified in the cleansing schedule; Re-scheduling prioritsed to develop more efficient 'beats'	02 September 2019	Weekly
M.LIP06	Staff & Resource	Normal	Targeted deep-cleansing prgramme to return to baseline, enabling barrow crews to maintain standards	% Completion of Deep-cleansing Programme	To date, targeted deep cleansing delivered in Pollards Hill, Figges Marsh & Graveny Wards	14 October 2019	Weekly
ада м.ца 9	Infrastucture	Low	Development of East Borough sub-depot	Progress of plan to delivery	To work with LBM to identify possible locations and agree proposals to develop a sub-depot in the East of the borough to improve service efficiency	TBC	Monthly
M.LIP08	Staff & Resource	Normal	Trial of mechanised pavement cleansing	Improved street grading	In January, trial the use of the Tennant pavement cleansing machine - to improve detritus cleansing	January 2019	Weekly

1 of

27/11/2019

This page is intentionally left blank